SERIES VTL

PARTS & OPERATOR MANUAL

VTL SERIES VINEYARD TANDEM 6'6" To 9'8"

Domries Enterprises, Inc 12281 Road 29 Madera, California 93638 Phone (559) 673-9143 Fax (559) 673-4110 Visit our Web-Site at www.domriesentinc.com

IMPORTANT! PLEASE READ!

TO OUR CUSTOMER - USER'S RESPONSIBILITY - WARRANTY

TO OUR CUSTOMER

The following pages and illustrations are printed to help supply you with the knowledge to better operate and service your new **DOMRIES** equipment.

We are proud to have you as a customer and feel you will be proud to be a DOMRIES owner.

Any piece of equipment needs, and must have a certain amount of service and maintenance to keep it in top running condition. We have attempted to cover all the adjustments required to fit most conditions; however, there may be times special care must be taken to fit a condition.

Study this operator's manual carefully and become acquainted with all the adjustments and operating procedures before attempting to operate your new equipment. Remember, it is a machine and has been designed and tested to do an efficient job in most operating conditions and will perform in relation to the service it receives.

If special attention is required for some conditions, ask your **DOMRIES** dealer; his Parts and Service Organization will be glad to help and answer any question on operation and service of your new machine.

ATTENTION! BECOME ALERT!

YOUR SAFETY IS INVOLVED

This symbol is used to call your attention to safety precautions that should be followed by the operator to avoid accidents. When you see this symbol – Heed Its Warning.

USER'S RESPONSIBILITY

It is the responsibility of the user to read the Operator's Manual and understand the safe and correct operating procedures as pertains to the operation of the product, and to lubricate and maintain the product according to the maintenance schedule in the Operator's Manual.

The user is responsible for inspecting his machine and for having parts repaired or replaced when continued use of the product would cause damage or excessive wear to other parts. It is the user's responsibility to deliver his machine to a DOMRIES dealer, for service or replacement of defective parts which are covered by the standard warranty. When requesting warranty service, you present your copy of delivery record.

MODEL#	

SERIAL#

Safety Precautions



ATTENTION! BECOME ALBERT! YOUR SAFETY IS INVOLVED!

This symbol is used to call your attention to safety precautions. That should be followed by the operator to avoid accidents. When you see this – Heed Its Warning.

Many hours of lost time and much suffering is caused by the failure to practice simple safety rules.

- READ this manual carefully to acquaint your self with the Disk Harrow. Opening unfamiliar equipment can cause accidents.
- LOWER IMPLEMENT if possible, when adjusting maintenance work; otherwise BLOCKS IT SECURELY at a workable height.
- When Implement and tractor are parked always lower disk to the ground and place a FLAG OR OTHER WAARMING DEVICE on each corner as someone could run or bump into the implement.
- 4. Implement should be DETACHED ONLY in an area where Children DO NOT PLAY.
- 5. DO NOT wear loose fitting clothing that could catch on various parts.
- 6. Machinery should be OPERATED ONLY by those who are RESPONSIBLE AND DEEGATED to do so.
- ONLY ONE PERSON the operator should be permitted on the tractor when implement is in operation, he should be thoroughly familiar with tractor and implement.
- 8. MAKE CERTAIN that everyone is in clear before starting tractor and implement combination.
- 9. BEFORE WORKING under the any hydraulically controlled unit IS SURE it is SECURELY BLOCKED.
- 10. The RATE OF SPEED on hillsides or curves should be regulated so there is no danger of tipping.
- 11. DO Not drive too close to the edge of a ditch or creek.
- 12. REDUCE SPEED when transporting unit to avoid bouncing and momentary loss of steer ability.
- MAKE CERTAIN tractor is equipped with sufficient front end weight to counter-balance the plow weight and maintain stability of front of tractor.
- 14. DO NOT attempt to operate tractor and implement unless you are in the diver seat.
- ALWAYS place transmission in PARK or NEUTRAL, LOCK BRAKES, STOP ENGINE AND REMOVE START KEY before dismounting from the tractor.
- 16. NEVER stand between tractor and disc when hitching.
- 17. PROVIDE a first aid kit. Treat all scratches, cuts, etc. with proper antiseptic immediately.
- 18. If DECALS become damaged or come off, they should be replaced immediately.
- 19. REMEMBER that safe operation is no accident.

ON HIGHWAY OPERATION

- 1. Use the SLOW MOVING vehicle emblem in daytime and approved warning lights at night, or during other periods of poor visibility, to prevent highway accidents.
- 2. COMPLY with Local highway regulation concerning moving machinery on highways.
- 3. MAINTAIN complete Control of machines at all times when traveling on the highway.
- Due to the width of the implement, US EXTRA CAUTION on highways, far lanes and when approaching gates.

Domries Enterprises, Inc. 12281 Road 29 Madera, CA 93637



Phone (559) 673-9143 Fax (559) 673-4110 www.domreisentinc.com

WARRANTY

Domries warrant's all products of it's manufacture to be free of defects in material and workmanship under normal usage and maintenance for the period of one year from the date of delivery to the original purchaser.

RETURN GOODS

Domries shall have the option of requiring the prepaid return of any parts claimed defective, however, No parts shall be returned without Domries warranty form with good authorized number. Goods shall be returned to such location as shall be designed by Domries.

Domries will at it's option, either repair or replace, F.O.B. Domries factory. Such parts as appear to to Domries upon inspection, to have been defective in materials and/or workmanship. Wearing parts that are determined to be defective are subject to an adjustment based upon useful life.

REPAIRS

Any field or repairs must have the authorized repair number from Domries before any work is done. Claim for warranty must be made with a Domries warranty form and repair number.

Domries will not accept any charged other than its direct Dealer shop labor costs and part required to remedy such parts and/or workmanship at its Dealer place of business. The WARRANTY specifically excludes any charges for delivery, transportation, and/or shipping cost.

If the dealer is requested by the customer to travel or haul the machine to his shop or repair shop for the purpose of preforming a warranty obligation or free inspection, it would be for the customers convenience, and the cost of such a trip is to be paid by the customer. Any arrangement whereby the Dealer agrees to absorb all or a part of the cost is to be made between the Dealer and the Customer. To be considered a courtesy to the Customer by their Dealer.

LIMITED WARRANTY

Outside purchase equipment and accessories (not of Domries manufacture) are warranted only to the extent of the original manufacture's warranty to Domries.

Item limited - Hydraulic cylinders and hose - Bearings - Disc Blades - Wheels - Tires - Tubes - Seals.

No Warranty shall be paid by Domries before the part or parts and labor have been paid to Domries by the manufacturer. Domries shall then compensate the dealer or customer.

NO WARRANTY

(1) New product that has been subjected to operation in excess in recommended capacities, misused, negligence, lack of maintenance or accident or have been altered or repaired in any manner not authorized by Domries.

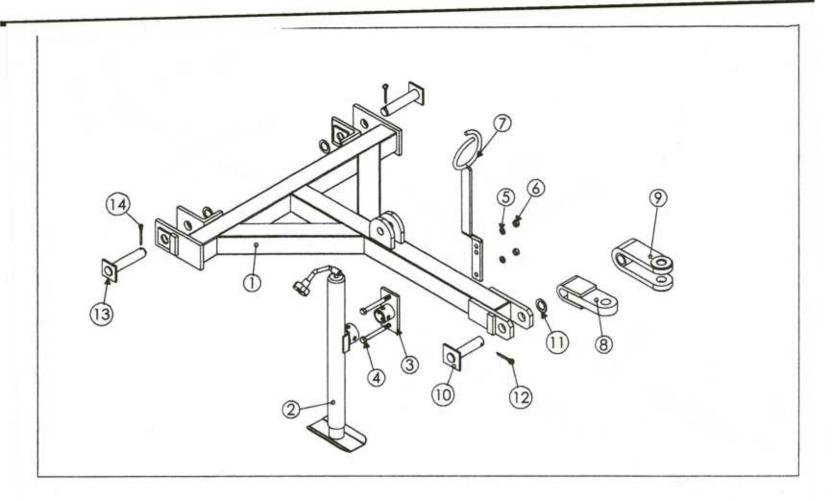
(2) Sharp turns while machine is ground void warranty, with the exception of a drag disc.

Domries shall in no event be responsible for any delay or any other consequential or indirect damage in connection with fulfilling any obligation under this WARRANTY.

Domries reserves the right to make change at any time in designs, materials and/or specifications of it's product without becoming liable or obligated in any way to make similar changes in previously manufactured products.

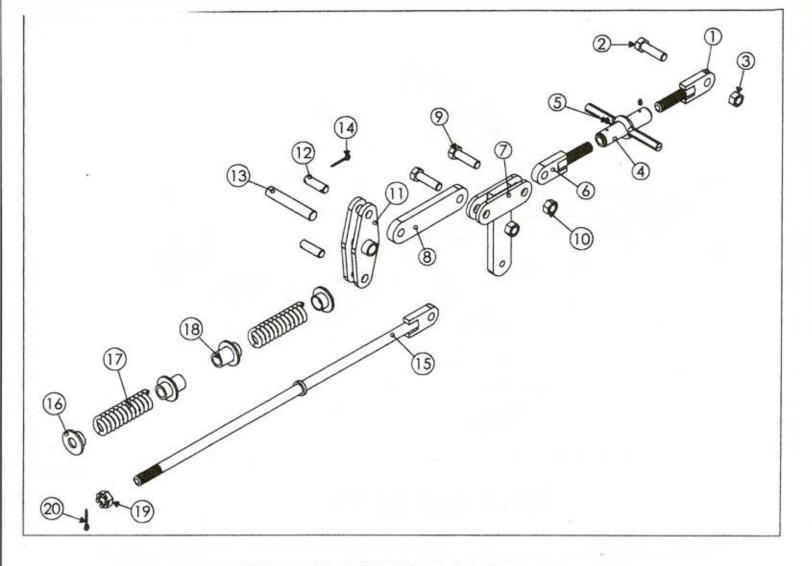
This WARRANTY IS IN LIEU OF ALL OTHER WARRANTIES COVERING DOMRIES PRODUCTS and no other Warranties expressed or implied are made or authorized by Domries Enterprises, Inc.

This WARRANTY BECAME EFFECTIVE with shipments made on or after August 1st 1998



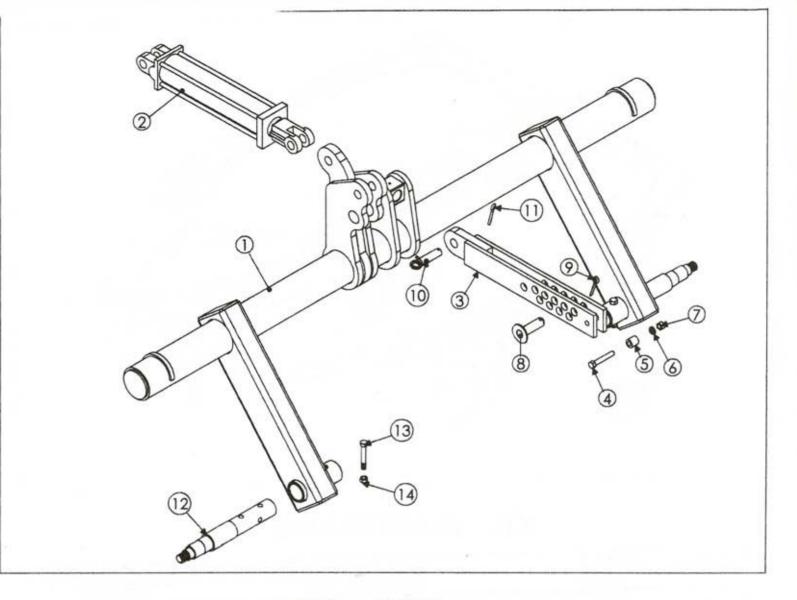
DRAW BAR HITCH

REF.#	PART#	DESCRIPTION	APPROX. WT.
1	VL-130	DRAW BAR HITCH	89.5 LBS.
2	VL-HJ	HITCH JACK -2000 LB. 10" (INC. ALL MOUNTING PARTS)	N/A
3	OL-138	HOLDER-JACK STAND	2.9 LBS.
4	CS12412-5	BOLT - 1/2" NC. X4 1/2" LG. GR-5	0.2 LBS.
5	LW12	LOCK WASHER - 1/2"	0.1 LBS.
6	N12	NUT - 1/2"	0.2 LBS.
7	OH136	HOSE GUIDE	4.2 LBS.
8	OL-135	TONGUE - SINGLE	11.0 LBS.
9	OL-134	TONGUE - CLEVIS	13.8 LBS.
10	OL-133	PIN - TONGUE	3.1 LBS.
11	FW114	FLAT WASHER - 1 1/4" SAE.	0.1 LBS.
12	CP516212	COTTER PIN - 5/16" X 2 1/2" LG.	0.1 LBS.
13	OH-131	PIN - HITCH	2.5 LBS.
14	CP14134	COTTER PIN - 1/4" X 13/4" LG.	0.1 LBS.



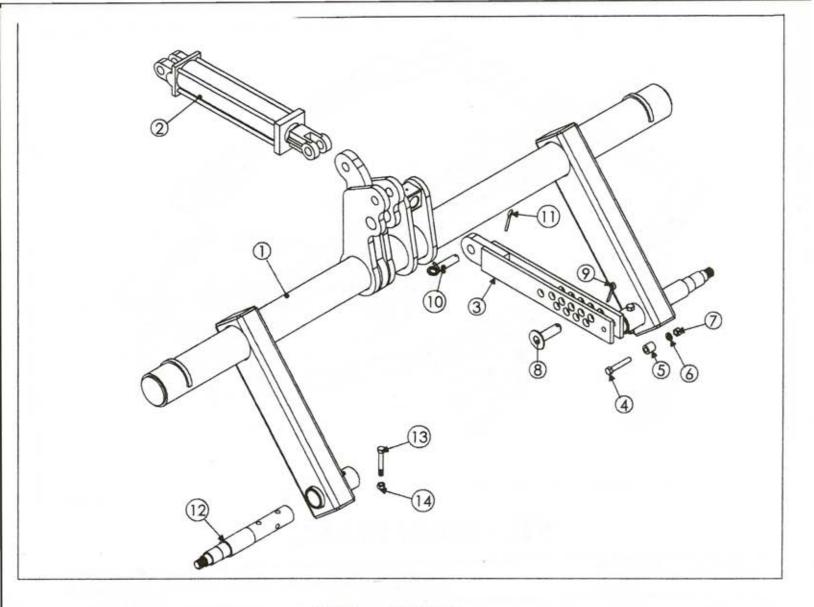
VTL - LEVELING ASSEMBLY

REF.#	PART #	DESCRIPTION	APPROX. WT.
1	OH-140	ROD - TURNBUCKLE - L.H.	4.2 LBS.
2	CS1312-5	BOLT - 1" NC. X 3 1/2" LG. GR-5	0.8 LBS.
3	LN1	LOCK NUT - 1"	0.2 LBS.
4	OH-142	BODY - TURNBUCKLE	5.6 LBS.
5	1641	GREASE ZERK	0.1 LBS.
6	OH-143	ROD - TURNBUCKLE - R. H.	4.2 LBS.
7	OH-144	HAMMER - LEVELING	11.0 LBS.
8	OL-146	LINK - LEVELING	10.5 LBS.
9	CS1312-5	BOLT - 1" NC. X 3 1/2" LG. GR-5	0.8 LBS.
10	LN1	LOCK NUT - 1"	0.2 LBS.
11	OH-147	ROCKER WELDMENT (SWIVEL)	13.9 LBS.
12	OH-148	PIN - ROCKER	0.7 LBS.
13	OH-145	PIN - CROSS	2.5 LBS.
14	CP142	COTTER PIN - 1/4" X 2" LG.	0.1 LBS.
15	OL-149	LEVELING ROD	18.5 LBS.
16	OH-152	SPRING GUIDE - SINGLE	0.7 LBS.
17	OH-150	SPRING	5.8 LBS.
18	OH-151	SPRING GUIDE - DOUBLE	1.2 LBS.
19	SN114	SLOTTED NUT - 1 1/4"	0.5 LBS.
20	CP14212	COTTER PIN - 1/4" X 2 1/2" LG.	0.1 LBS.



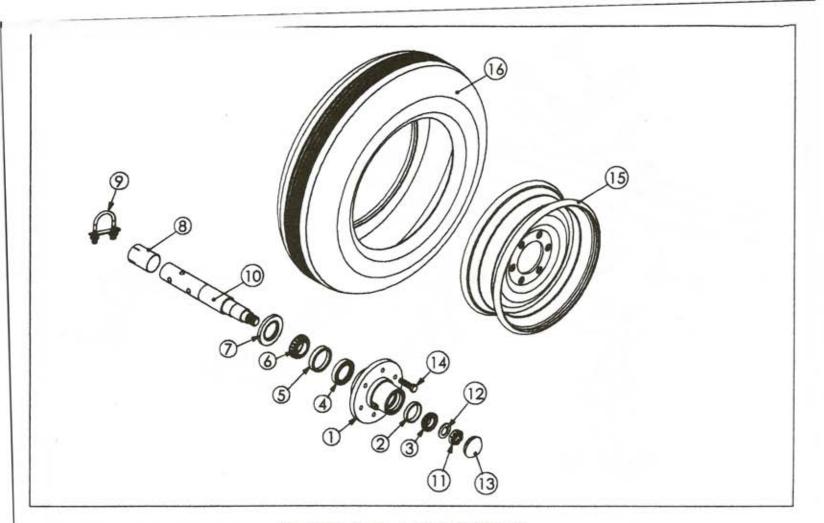
VTL - AXLE

REF.#	PART #	DESCRIPTION	APPROX. WT.
1	VL-115	AXLE	215.0 LBS.
2	JJ-90	HYD. CYLINDER - 3" X 12" (W/PINS)	30.0 LBS.
3	OH-125	SET BAR - DEPTH	20.0 LBS.
4	OH-125-A	BUSHING - SPACER SET BAR	0.2 LBS.
5	CS12234-5	BOLT - 1/2" NC. X 2 3/4" LG. GR. 5	0.1 LBS.
6	LW12	LOCK WASHER - 1/2"	0.1 LBS.
7	N12	NUT - 1/2"	0.1 LBS.
8	OH-128	PIN - DEPTH ADJUSTMENT	0.5 LBS.
9	HP6	COTTER HAIR PIN TYPE #6	0.1 LBS.
10	OH-126	SET BAR PIN	0.6 LBS.
11	CP14212	COTTER PIN - 1/4" X 2 1/2"	0.1 LBS.
12	DSH-312-S	SPINDLE - SLIP IN	9.0 LBS.
13	CS12314-5	BOLT - 1/2" NC. X 2 1/4" LG. GR. 5	0.1 LBS.
14	LN12	LOCK NUT - 1/2"	0.1 LBS.



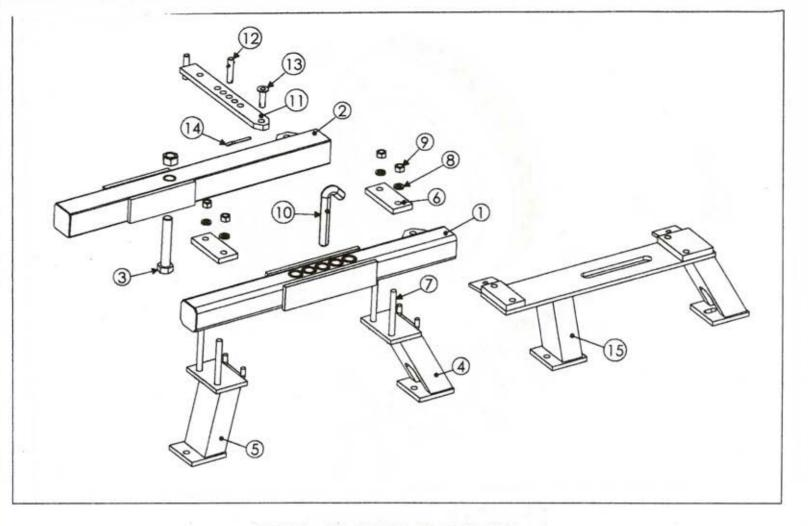
VTL - AXLE

REF.#	PART #	DESCRIPTION	APPROX. WT.
1	VL-115	AXLE	215.0 LBS.
2	JJ-90	HYD. CYLINDER - 3" X 12" (W/PINS)	30.0 LBS.
3	OH-125	SET BAR - DEPTH	20.0 LBS.
4	OH-125-A	BUSHING - SPACER SET BAR	0.2 LBS.
5	CS12234-5	BOLT - 1/2" NC. X 2 3/4" LG. GR. 5	0.1 LBS.
6	LW12	LOCK WASHER - 1/2"	0.1 LBS.
7	N12	NUT - 1/2"	0.1 LBS.
8	OH-128	PIN - DEPTH ADJUSTMENT	0.5 LBS.
9	HP6	COTTER HAIR PIN TYPE #6	0.1 LBS.
10	OH-126	SET BAR PIN	0.6 LBS.
11	CP14212	COTTER PIN - 1/4" X 2 1/2"	0.1 LBS.
12	DSH-312-S	SPINDLE - SLIP IN	9.0 LBS.
13	CS12314-5	BOLT - 1/2" NC. X 2 1/4" LG. GR. 5	0.1 LBS.
14	LN12	LOCK NUT - 1/2"	0.1 LBS.



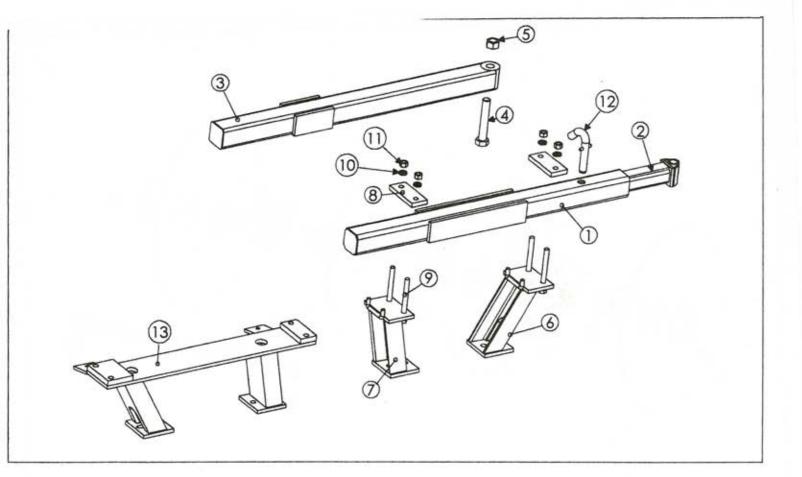
SPINDLE ASSEMBLY

REF#	PART #	DESCRIPTION	WT/LB.
1	DSH-302	HUB	10.0 LBS.
2	DSH-303	BEARING CUP, OUTER	0.1 LBS.
3	DSH-304	BEARING CONE, OUTER	0.3 LBS.
4	DSH-307	INNER SEAL	0.1 LBS.
5	DSH-305	BEARING CUP, INNER	0.2 LBS.
6	DSH-306	BEARING CONE, INNER	0.4 LBS.
7	DSH-308	OUTER SEAL	0.1 LBS.
8	DSH-309	TUBING SLEEVE	0.3 LBS.
9	DSH-310	CLAMP ASSY.	0.3 LBS.
10	DSH-312-S	SLIP IN SPINDLE	9.0 LBS.
11	DSH-313	SLOTTED NUT	0.1 LBS.
12	DSH-314	SPINDLE WASHER	0.01 LBS.
13	DSH-316	DUST CAP	0.2 LBS.
14	DSH-318	LUG BOLT - (1/2" NF X 1" LG.)	0.1 LBS.
15	JJ-19	WHEEL-15 X 6, 6 (1/2)	23.0 LBS.
16	JJ-20	TIRE - 7.60-15, RIB 6 PLY	24.0 LBS.



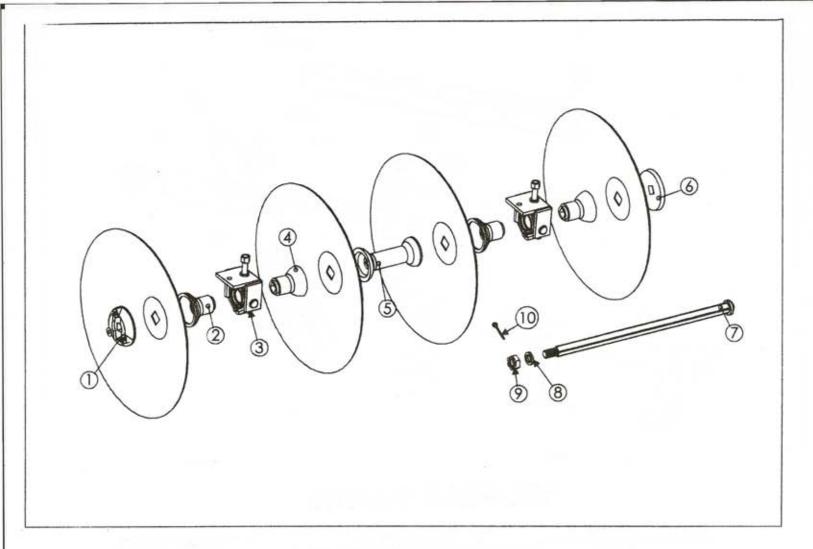
VLT- FRONT GANGS

REF.#	PART #	DESCRIPTION	APPROX. WT
1	VL-F4-A	FRONT GANG TUBE LEFT OR RIGHT 4 BLADE ADJ.	N/A
	VL-F5-A	FRONT GANG TUBE LEFT OR RIGHT 5 BLADE ADJ.	NA
	VL-F6-A	FRONT GANG TUBE LEFT OR RIGHT 6 BLADE ADJ.	N/A
2	VL-F4-NA	FRONT GANG TUBE LEFT OR RIGHT 4 BLADE NON-ADJ.	NA
	VL-F5-NA	FRONT GANG TUBE LEFT OR RIGHT 5 BLADE NON-ADJ.	N/A
	VL-F6-NA	FRONT GANG TUBE LEFT OR RIGHT 6 BLADE NON-ADJ.	NA
3	CS16-5	BOLT - 1" NC. X 6" LG. GR5	N/A
4	OL-155	BRG. RISER - INSIDE	16.5 LBS.
5	OL-156	BRG. RISER - OUTSIDE	16.6 LBS.
6	OL-160	CLAMP PLATE - BRG. RISER	2.2 LBS.
7	CS586-5	BOLT - 5/8" NC. X 6" LG. GR5	N/A
8	LW58	LOCK WASHER - 5/8"	NA
9	N58	NUT - 5/8"	N/A
10	VL-14	PIN - ADJ. FRONT GANG	2.1 LBS.
11	VH-10	SET BAR, ANGLE	8.5 LBS.
12	VH-13	PIN - ANGLE SET, FRONT GANG	0.4 LBS.
13	VH-12	PIN - SET BAR, PIVOT	0.3 LBS.
14	HP6	COTTER -HAIR PIN TYPE #6	0.1 LBS.
15	VL-16	BRG. HANGER - 4 BLD. LEFT FRONT ONLY	58.0 LBS.
16	VL-17	BRG. HANGER - 4 BLD. RIGHT FRONT ONLY	58.0 LBS.



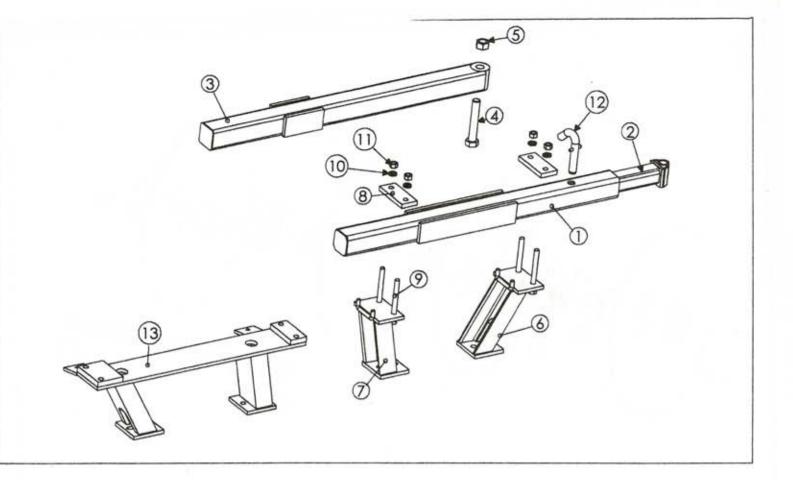
VTL-REAR GANGS

REF.#	PART #	DESCRIPTION	APPROX. WT
1	VL-R5-A	REAR GANG TUBE LEFT OR RIGHT 4 & 5 BLADE ADJ.	56.0 LBS.
	VL-R6-A	REAR GANG TUBE LEFT OR RIGHT 6 BLADE ADJ.	69.0 LBS.
2	VL-R5-AI	TUBE INNER, REAR GANG FRAME 4,5, & 6 BLADE ADJ.	24.0 LBS.
3	VL-R4-NA	REAR GANG TUBE LEFT OR RIGHT 4 BLADE NON-ADJ.	34.6 LBS.
	VL-R5-NA	REAR GANG TUBE LEFT OR RIGHT 5 BLADE NON-ADJ.	40.2 LBS.
	VL-R6-NA	REAR GANG TUBE LEFT OR RIGHT 6 BLADE NON-ADJ.	45.0 LBS.
4	CS16-5	BOLT - 1" NC. X 6" LG. GR5	N/A
5	LN1	LOCK NUT - 1"	N/A
6	OL-155	BRG. RISER - INSIDE	N/A
7	OL-156	BRG. RISER - OUTSIDE	16.6 LBS.
8	OL-160	CLAMP PLATE - BRG. RISER	2.2 LBS.
9	CS586-5	BOLT - 5/8" NC. X 6" LG. GR5	N/A
10	LW58	LOCK WASHER - 5/8"	N/A
11	N58	NUT - 5/8"	N/A
12	VL-15	PIN-ADJ, LATERAL, REAR GANG	
13	VL-16	BRG. HANGER - 4 BLD. LEFT FRONT ONLY	58.0 LBS.
	VL-17	BRG. HANGER - 4 BLD. RIGHT FRONT ONLY	58.0 LBS.



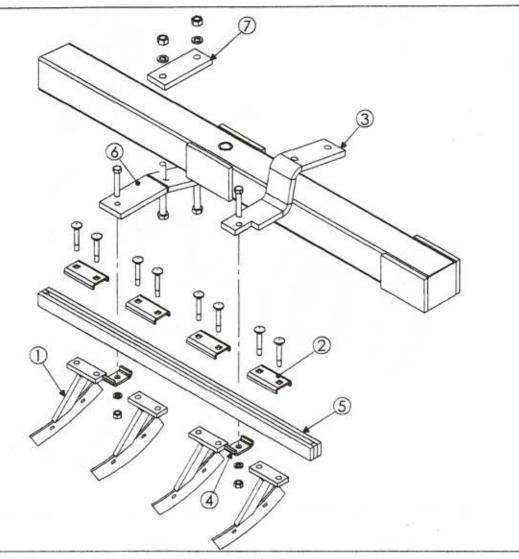
VTL-GANG ASSEMBLY

REF.#	PART #	DESCRIPTION	APPROX. WT.
1	JDE-18	EXT. END WASHER - 1 1/8" SQ. CONVEX	7.2 LBS.
2	K83	HALF SPOOL - CONCAVE, 1 1/8" SQ.	6.0 LBS.
3	K-80-A-KIT	BEARING ASSEMBLY - 1 1/8" SQ.	13.5 LBS.
4	K84	HALF SPOOL - CONVEX, 1 1/8" SQ.	5.0 LBS.
5	JTL80	SPACER SPOOL - 1 1/8" SQ. 9" SPACING	10.0 LBS.
6	J57-S	END WASHER - 1 1/8" SQ., STEEL (UNIVERSAL)	5.0 LBS.
7	GR-4	GANG ROD - 1 1/8" SQ., 4 BLADE 9" SPACING	12.5 LBS.
	GR-5	GANG ROD - 1 1/8" SQ., 5 BLADE 9" SPACING	15.0 LBS.
	GR-6	GANG ROD - 1 1/8" SQ., 6 BLADE 9" SPACING	21.0 LBS.
8	LW118	LOCK WASHER - 1 1/8"	0.1 LBS.
9	SN118	SLOTTED NUT - 1 1/8"	0.3 LBS.
10	CP14212	COTTER PIN - 1/4" X 2 1/2" LG.	0.1 LBS.



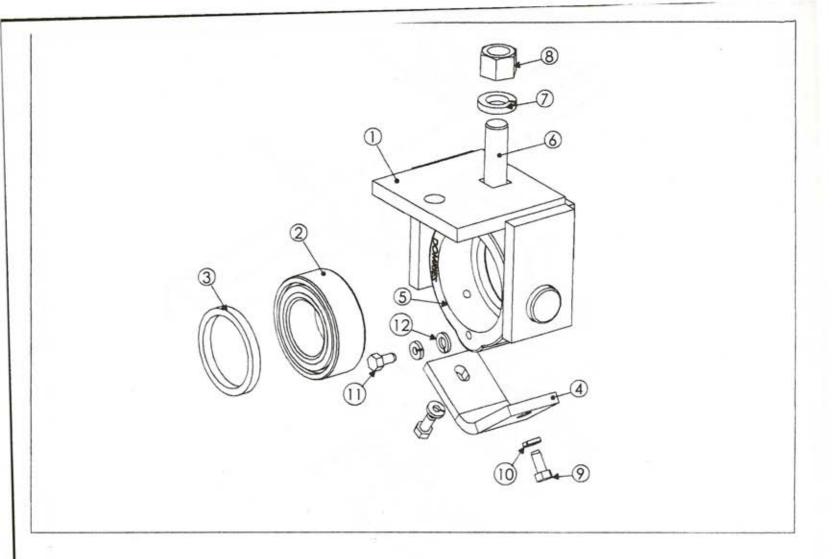
VTL-REAR GANGS

REF.#	PART #	DESCRIPTION	APPROX. WT
1	VL-R5-A	REAR GANG TUBE LEFT OR RIGHT 4 & 5 BLADE ADJ.	56.0 LBS.
	VL-R6-A	REAR GANG TUBE LEFT OR RIGHT 6 BLADE ADJ.	69.0 LBS.
2	VL-R5-AI	TUBE INNER, REAR GANG FRAME 4,5, & 6 BLADE ADJ.	24.0 LBS.
3	VL-R4-NA	REAR GANG TUBE LEFT OR RIGHT 4 BLADE NON-ADJ.	34.6 LBS.
	VL-R5-NA	REAR GANG TUBE LEFT OR RIGHT 5 BLADE NON-ADJ.	40.2 LBS.
	VL-R6-NA	REAR GANG TUBE LEFT OR RIGHT 6 BLADE NON-ADJ.	45.0 LBS.
4	CS16-5	BOLT - 1" NC. X 6" LG. GR5	N/A
5	LN1	LOCK NUT - 1"	N/A
6	OL-155	BRG. RISER - INSIDE	N/A
7	OL-156	BRG. RISER - OUTSIDE	16.6 LBS.
8	OL-160	CLAMP PLATE - BRG. RISER	2.2 LBS.
9	CS586-5	BOLT - 5/8" NC. X 6" LG. GR5	N/A
10	LW58	LOCK WASHER - 5/8"	N/A
11	N58	NUT - 5/8"	N/A
12	VL-15	PIN-ADJ, LATERAL, REAR GANG	
13	VL-16	BRG. HANGER - 4 BLD. LEFT FRONT ONLY	58.0 LBS.
	VL-17	BRG. HANGER - 4 BLD. RIGHT FRONT ONLY	58.0 LBS.



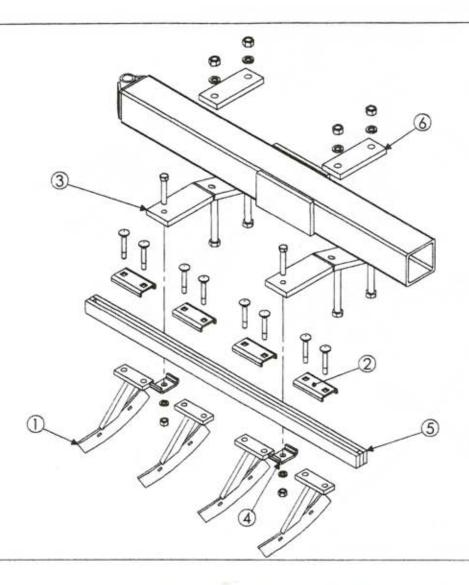
VTL-FRONT CLEANER SET

REF.#	PART #	DESCRIPTION	APPROX. WT
1	OHCP-25	CLEANER ARM L. FRONT OR R. REAR	3.5 LBS.
	OHCP-26	CLEANER ARM R. FRONT OR L. REAR	3.5 LBS.
2	WOC-110	CLAMP CLEANER ARM	0.5 LBS.
3	VLC-61	BRACKET CLEANER BAR FRONT	8.0 LBS.
4	JCP28	CLIP	N/A
	CS123-5	BOLT - 1/2" X 3" LG. GR. 5	N/A
	LW12	LOCK WASHER - 1/2"	N/A
	N12	NUT - 1/2"	N/A
5	VHC-40-F	CLEANER BAR 4 BLD. FRONT	16 LBS.
	VHC-40-R	CLEANER BAR 4 BLD. REAR	18 LBS.
in market	VHC-50-F	CLEANER BAR 5 BLD. FRONT	20 LBS.
	VHC-50-R	CLEANER BAR 5 BLD. REAR	20 LBS.
	VHC-60-F	CLEANER BAR 6 BLD. FRONT	20 LBS.
	VHC-60-R	CLEANER BAR 6 BLD. REAR	22 LBS.
6	OLCP-20	BRACKET BAR SUPPORT (6 PER. DISC)	6.7 LBS.
7	OL-160	CLAMP	N/A
	CS586-5	BOLT - 5/8" X 6' LG. GR. 5	N/A
	LW58	LOCK WASHER - 5/8"	N/A
	N58	NUT - 5/8"	N/A



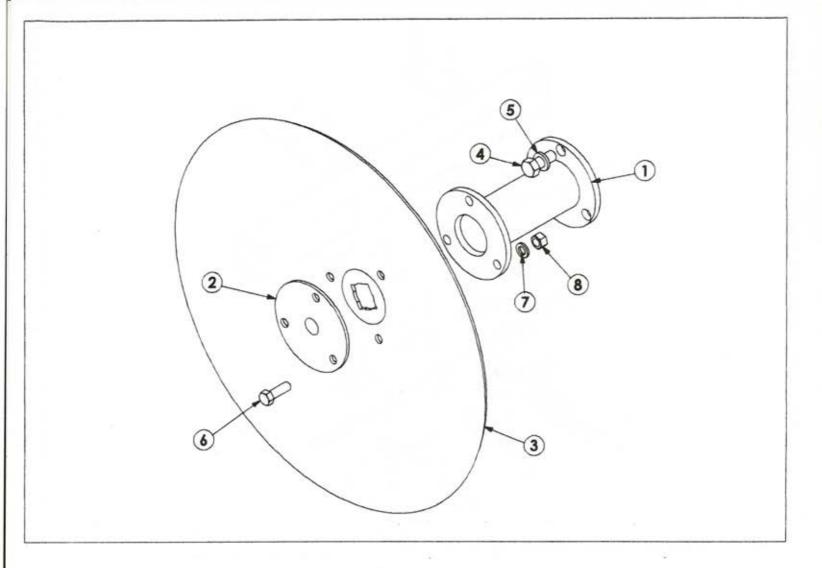
K-80-A-KIT

REF.#	PART#	DESCRIPTION	APPROX. WT.
1	K81	BEARING HOUSING WELDMENT	12.0 LBS.
2	K85	BEARING 1 1/8 SQ. (ROUND BORE)	2.0 LBS.
3	K86	STOP RING	0.2 LBS.
4	K88	WEAR PLATE	2.0 LBS.
5	K81C	BEARING HOUSING CASTING ONLY	5.8 LBS.
6	PB34214-8	PLOW BOLT - 3/4" NC. X 2 1/4" LG. GR. 8	N/A
7	LW34	LOCK WASHER - 3/4"	N/A
8	N34	NUT - 3/4"	N/A
9	CS51634-5	BOLT - 5/16" NC. X 3/4" LG.	N/A
10	FW14	FLAT WASHER - 1/4"	N/A
11	CS51658-5	BOLT - 5/16" NC. X 5/8" LG.	N/A
12	FW38	FLAT WASHER - 3/8"	N/A



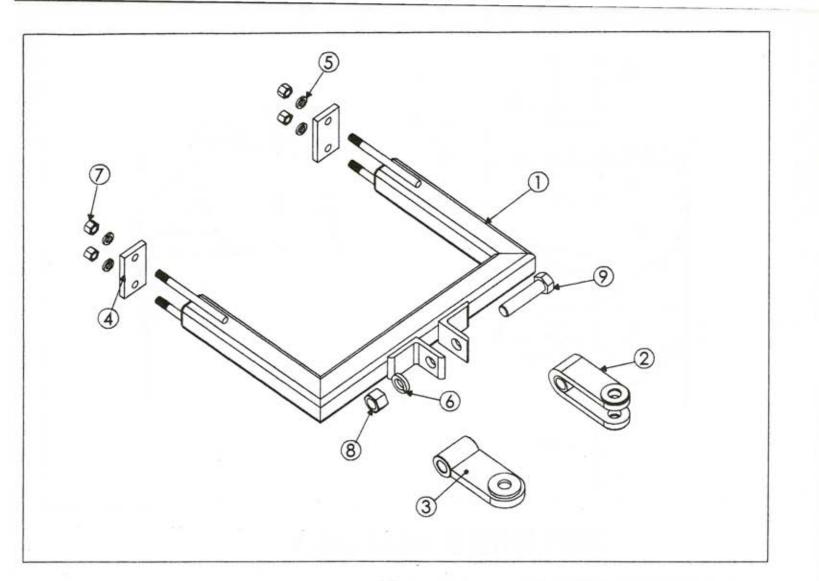
VTL-REAR CLEANER SET

REF. #	PART#	DESCRIPTION	APPROX. WT.
1	OHCP-25	CLEANER ARM L. FRONT OR R. REAR	3.5 LBS.
	OHCP-26	CLEANER ARM R. FRONT OR L. REAR	3.5 LBS.
2	WOC-110	CLAMP CLEANER ARM	0.5 LBS.
3	OLCP-20	BRACKET BAR SUPPORT (6 PER. DISC)	6.7 LBS.
4	JCP28	CLIP	N/A
	CS123-5	BOLT - 1/2" X 3" LG. GR. 5	N/A
	LW12	LOCK WASHER - 1/2"	N/A
	N12	NUT - 1/2"	N/A
5	VHC-40-F	CLEANER BAR 4 BLD. FRONT	16 LBS.
	VHC-40-R	CLEANER BAR 4 BLD. REAR	18 LBS.
	VHC-50-F	CLEANER BAR 5 BLD. FRONT	20 LBS.
	VHC-50-R	CLEANER BAR 5 BLD. REAR	20 LBS.
	VHC-60-F	CLEANER BAR 6 BLD. FRONT	20 LBS.
	VHC-60-R	CLEANER BAR 6 BLD. REAR	22 LBS.
6	OL-160	CLAMP	N/A
	CS586-5	BOLT - 5/8" X 6" LG. GR. 5	N/A
	LW58	LOCK WASHER - 5/8"	N/A
	N58	NUT - 5/8"	N/A



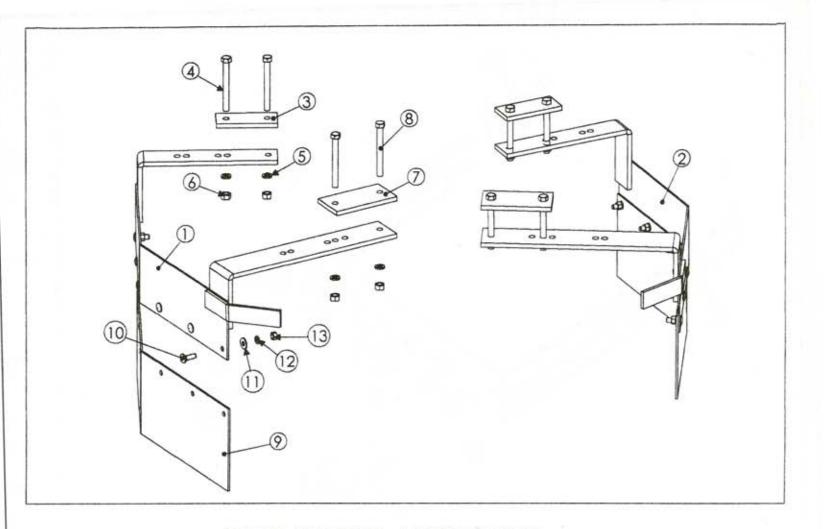
EXTENSION SPOOL ASSEMBLY

REF#	PART #	DESCRIPTION	WT/LB.
1	JXE-16	EXT. SPOOL - (BLADE THROWS OUT) 9"	12.0 LBS.
	JXE-17	EXT. SPOOL - (BLADE PULL IN) 9"	2.0 LBS.
2	JXE-20	END CAP - UNIVERSAL	0.2 LBS.
3	DISC BLADE	BLADE SIZE ON DISC	2.0 LBS.
4	CS58134-5	BOLT - 5/8" NC. X 1 3/4" LG. GR - 5	5.8 LBS.
5	LW58	LOCK WASHER - 5/8"	N/A
6	CS12112-5	BOLT - 1/2" NC. X 1 1/2" LG. GR - 5	N/A
7	LW12	LOCK WASHER - 1/4"	N/A
8	N12	NUT - 1/2"	N/A



VTL-UITILITY HITCH

REF #	PART #	DESCRIPTION	WT./LB.
1 VL-UH		UTTLITY HITCH SINGLE EAR TYPE	N/A
2	OL-134	CLEVIS TONGUE	N/A
3	OL-135	SINGLE LIP TONGUE	N/A
4	CLAMP PLATES	COMES WITH UTILITY HITCH	N/A
5	LW34	LOCK WASHER -3/4"	N/A
6 LW114		LOCK WASHER -1 1/4"	N/A
7	N34	NUT - 3/4"	N/A
8	N114	NUT -1 1/4"	N/A
9	CS1146-5	BOLT - 1 1/4" NC. X 6" LG. GR. 5	N/A



DRIT SHIELD ASSEMBLY

REF.#	PART #	DESCRIPTION	APPROX. WT.
1	VL-DS-L	LEFT FRONT DRIT SHIELD	N/A
2	VL-DS-R	RIGHT FRONT DRIT SHIELD	N/A
3	VH-DS-12	CLAMP FRONT, DIRT SHIELD	N/A
4	CS586-5	BOLT - 5/8" NC. X 6" LG. GR-5	N/A
5	LW58	LOCK WASHER - 5/8"	N/A
6	N58	NUT - 5/8"	N/A
7	VL-DS-14	CLAMP REAR, DRIT SHIELD	N/A
8	CS586-5	BOLT - 5/8" NC. X 6" LG. GR-5	N/A
9	VL-DS-B	BELT - RUBBER (OPTIONAL)	N/A
10	CB12112-5	CARRIAGE BOLT - 1/2" NC. X 1 1/2" LG. GR-5	N/A
11	LW12	LOCK WASHER - 1/2"	N/A
12	FW12	FLAT WASHER - 1/2"	N/A
13	N12	NUT - 1/2"	N/A