SERIES RPL-300 RPL-500

PARTS &
OPERATER
MANUAL

V-RIPPER
PLOW

3 & 5

SHANK

MODEL

Domries Enterprises, Inc 12281 Rd 29 Madera, Ca 93638

Phone # (559) 673-9143 Fax # (559) 673-4110 Visit our Web-Site www.domriesentinc.com

V-RIPPER PLOW

Series RPL-300 RPL-500



3 POINT

3 & 5 SHANK MODEL

ALLOWS MOISTURE

AIR AND NUTRIENTS

TO PENETRATE DEEPER




CROP ROOTS
REACH DOWN
DEEPER FOR
STORED WATER

SAVE WATER! AVOID
SURFACE WETTING AND
RUNOFF, RETAIN MOISTURE

DOMRIES ENTERPRISES, INC. 12281 Road 29 Madera, California 93638 Phone (209) 673-9143 Fax (209) 673-4110

QUALITY FARM MACHINERY SINCE 1924

RPL - 300 & 500 FEATURES



SUPPORT RAILS INSURE SHANK BRACKETS DO NOT LOOSEN OR BEND.



HI TENSILE STEEL REPLACEABLE SHINBAR PROLONGS THE LIFE OF THE SHANK.



SOLID CENTERPOCKET ACCEPTS 1" SHANKS.

STANDARD FEATURES

- Shank Shear Bolt
- Replaceable Shank Point
- Replaceable Shank Shin
- Chrome Alloy Shank Point
- 1" x 27" or 1" x 30" Plow Steel Shank
- Two Support Stands
- Cat. #2 Hitch
- 4" x 8" x 3/8" Wall Structural Steel Tubing Frame
- Ripper Type Shank
- Adjustable Shank Spacing

OPTIONS

- 2 1/4 ☐ Solid Tool Bar (MTD On The Square)
- Transport Rack (For Lay Down Storage Of Support Stands)
- Rear Utility Hitch (Single Lug or Clevis Type)

SPECIFICATIONS

| MODEL NO. | NO. OF SHANKS | SIZE OF SHANKS | STYLE OF SHANK | OVERALL FRAME WIDTH | MAXIMUM SHANK CENTERS | HITCH CATEGORY | APPROX. WEIGHT |
|-----------|---------------------|----------------------|----------------------|---------------------------|-----------------------------|-------------------|-------------------|
| RPL-300-1 | 3 | 1" x 27" | RIPPER | 73'' | 60'' | П | 1,000 |
| RPL-300-2 | 3 | 1'' x 30'' | RIPPER | 73'' | 60'' | п | 1,025 |
| RPL-500-1 | 5 | 1" x 27" | RIPPER | 95'' | 80'' | п | 1,395 |
| RPL-500-2 | 5 | 1" x 30" | RIPPER | 95'' | 80'' | п | 1,438 |



DOMRIES ENTERPRISES, INC.

12281 Road 29 Madera, California 93638 Phone (209) 673-9143 Fax (209) 673-4110



| SOLD B | |
|--------|--|
| | |

IMPORTANT! PLEASE READ!

TO OUR CUSTOMER - USER'S RESPONSIBILITY - WARRANTY

TO OUR CUSTOMER

The following pages and illustrations are printed to help supply you with the knowledge to better operate and service your new **DOMRIES** equipment.

We are proud to have you as a customer and feel you will be proud to be a DOMRIES owner.

Any piece of equipment needs, and must have a certain amount of service and maintenance to keep it in top running condition. We have attempted to cover all the adjustments required to fit most conditions; however, there may be times special care must be taken to fit a condition.

Study this operator's manual carefully and become acquainted with all the adjustments and operating procedures before attempting to operate your new equipment. Remember, it is a machine and has been designed and tested to do an efficient job in most operating conditions and will perform in relation to the service it receives.

If special attention is required for some conditions, ask your **DOMRIES** dealer; his Parts and Service Organization will be glad to help and answer any question on operation and service of your new machine.

ATTENTION! BECOME ALERT!

YOUR SAFETY IS INVOLVED

This symbol is used to call your attention to safety precautions that should be followed by the operator to avoid accidents. When you see this symbol – Heed Its Warning.

USER'S RESPONSIBILITY

It is the responsibility of the user to read the Operator's Manual and understand the safe and correct operating procedures as pertains to the operation of the product, and to lubricate and maintain the product according to the maintenance schedule in the Operator's Manual.

The user is responsible for inspecting his machine and for having parts repaired or replaced when continued use of the product would cause damage or excessive wear to other parts. It is the user's responsibility to deliver his machine to a DOMRIES dealer, for service or replacement of defective parts which are covered by the standard warranty. When requesting warranty service, you present your copy of delivery record.

| MODEL# | |
|---------|---|
| | |
| SERIAL# | * |

Safety Precautions



ATTENTION! BECOME ALBERT! YOUR SAFETY IS INVOLVED!

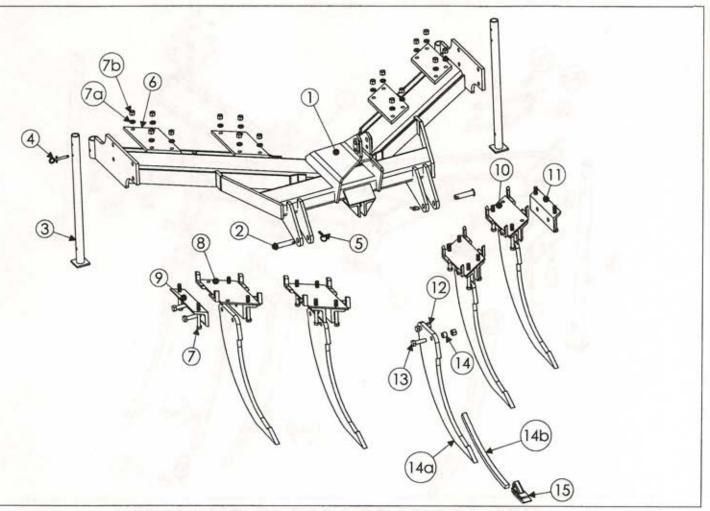
This symbol is used to call your attention to safety precautions. That should be followed by the operator to avoid accidents. When you see this – Heed Its Warning.

Many hours of lost time and much suffering is caused by the failure to practice simple safety rules.

- READ this manual carefully to acquaint your self with the Disk Harrow. Opening unfamiliar
 equipment can cause accidents.
- LOWER IMPLEMENT if possible, when adjusting maintenance work; otherwise BLOCKS IT SECURELY at a workable height.
- When Implement and tractor are parked always lower disk to the ground and place a FLAG OR OTHER WAARMING DEVICE on each corner as someone could run or bump into the implement.
- 4. Implement should be DETACHED ONLY in an area where Children DO NOT PLAY.
- 5. DO NOT wear loose fitting clothing that could catch on various parts.
- 6. Machinery should be OPERATED ONLY by those who are RESPONSIBLE AND DEEGATED to do so.
- ONLY ONE PERSON the operator should be permitted on the tractor when implement is in operation, he should be thoroughly familiar with tractor and implement.
- 8. MAKE CERTAIN that everyone is in clear before starting tractor and implement combination.
- 9. BEFORE WORKING under the any hydraulically controlled unit IS SURE it is SECURELY BLOCKED.
- 10. The RATE OF SPEED on hillsides or curves should be regulated so there is no danger of tipping.
- 11. DO Not drive too close to the edge of a ditch or creek.
- 12. REDUCE SPEED when transporting unit to avoid bouncing and momentary loss of steer ability.
- 13. MAKE CERTAIN tractor is equipped with sufficient front end weight to counter-balance the plow weight and maintain stability of front of tractor.
- 14. DO NOT attempt to operate tractor and implement unless you are in the diver seat.
- ALWAYS place transmission in PARK or NEUTRAL, LOCK BRAKES, STOP ENGINE AND REMOVE START KEY before dismounting from the tractor.
- 16. NEVER stand between tractor and disc when hitching.
- 17. PROVIDE a first aid kit. Treat all scratches, cuts, etc. with proper antiseptic immediately.
- 18. If DECALS become damaged or come off, they should be replaced immediately.
- 19. REMEMBER that safe operation is no accident.

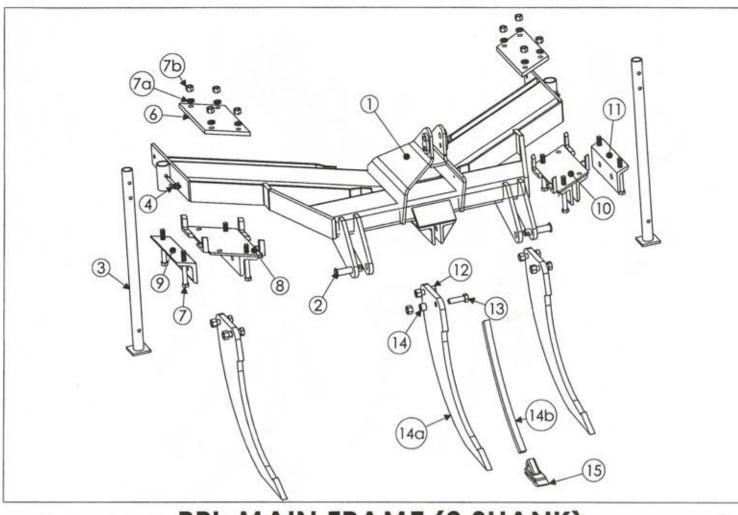
ON HIGHWAY OPERATION

- Use the SLOW MOVING vehicle emblem in daytime and approved warning lights at night, or during other periods of poor visibility, to prevent highway accidents.
- 2. COMPLY with Local highway regulation concerning moving machinery on highways.
- 3. MAINTAIN complete Control of machines at all times when traveling on the highway.
- Due to the width of the implement, US EXTRA CAUTION on highways, far lanes and when approaching gates.



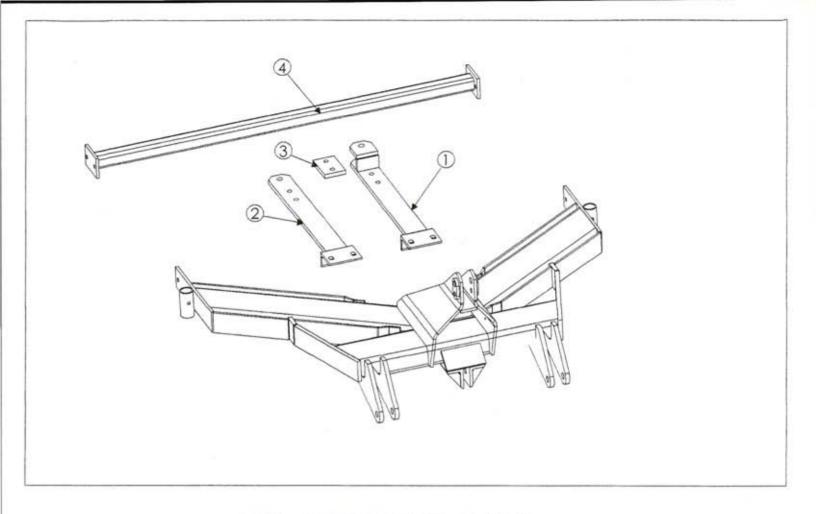
RPL-MAIN FRAME (5 SHANK)

| REF# | PART # | DESCRIPTION | WT/LB. |
|------|--------------|--|-----------|
| 1 | RPL-500-01 | MAIN FRAME (5 SHANK) | 794.5 LBS |
| 2 | BLD-28 | LIFT PIN - CAT II | 1.5 LBS. |
| 3 | RPL-300-42 | LEG - PARKING STAND | 11.2 LBS |
| 4 | RPL-300-41 | PIN W/CLIP (PARKING STAND) | 0.3 LBS. |
| 5 | BLD-33 | KLICK PIN | 0.5 LBS. |
| 6 | RPL-300-10 | CLAMP PLATE -TOP | 22.6 LBS. |
| 7 | CS34612-5 | BOLT - 3/4" NC. X 6 1/2" LG. GR.5 | 1.0 LBS. |
| 7a | LW34 | LOCK WASHER - 3/4" | 0.3 LBS. |
| 7b | N34 | NUT - 3/4" | 0.2 LBS. |
| 8 | RPL-300-12 R | CLAMP PLATE - R.H. | 24.5 LBS. |
| 9 | RPL-300-13 R | ANGLE PLATE - R.H. | 10.0 LBS. |
| 10 | RPL-300-12 L | CLAMP PLATE - L.H. | 24.5 LBS. |
| 11 | RPL-300-13 L | ANGLE PLATE - L.H. | 10.0 LBS |
| 12 | CS78314-5 | BOLT - 7/8" NC, X 3 1/4" LG, GR, 5 | 1.0 LBS. |
| | LW78 | LOCK WASHER - 7/8" | 0.3 LBS. |
| | N78 | NUT - 7/8* | 0.2 LBS. |
| 13 | RPL-SB | SHEAR BOLT | 1.0 LBS. |
| 14 | RPL-300-41 B | BUSHING (1 1/4" OD. X 7/8" ID. X 1" LG.) | 0.2 LBS. |
| 14a | RPL-300-39 | SHANK - PARABOLIC 1" X 27" LG. | 74.0 LBS. |
| | RPL-300-40 | SHANK - STANDARD 1" X 27" LG. | 73.0 LBS. |
| | RPL-300-37 | SHANK - PARABOLIC 1" X 30" LG. | 88.0 LBS. |
| | RPL-300-38 | SHANK - STANDARD 1" X 30" LG. | 91.0 LBS. |
| 14b | RPL-300-37 | SHIN GUARD - REPLACEABLE (1" X 27" LG.) | 8.0 LBS. |
| | RPL-302-39 | SHIN GUARD - REPLACEABLE (1" X 30" LG.) | 9.0 LBS. |
| 15 | RPL-PT | POINT - CHROME, 1" RIPPER SHANK | 5.3 LBS |



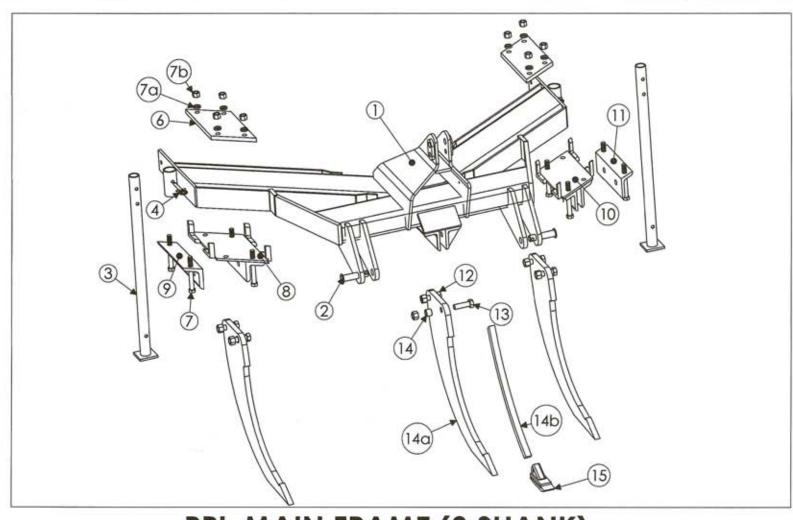
RPL-MAIN FRAME (3 SHANK)

| REF# | PART# | DESCRIPTION | WT/LB |
|------|--------------|--|-----------|
| 1 | RPL-300-01 | MAIN FRAME (3 SHANK) | 640.5 LBS |
| 2 | BLD-28 | LIFT PIN - CAT II | 1.5 LBS. |
| - | BLD-20 | CIFTEN - OAT II | 1,5 LB3. |
| 3 | PRL-300-42 | LEG - PARKING STAND | 11.2 LBS |
| 4 | RPL-300-41 | PIN W/CLIP (PARKING STAND) | 0.3 LBS. |
| 5 | BLD-33 | KLICK PIN | 0.5 LBS. |
| 6 | RPL-300-10 | CLAMP PLATE - TOP | 22.6 LBS |
| 7 | CS34612-5 | BOLT- 3/4" NC. X 6 1/2" LG. GR. 5 | 1.0 LBS. |
| 7a | LW34 | LCOK WASHER - 3/4" | 0.3 LBS. |
| 7b | N34 | NUT- 3/4" | 0.2 LBS. |
| 8 | RPL-300-12 R | CLAMP PLATE - R.H. | 24.5 LBS |
| 9 | RPL-300-13 R | ANGLE CLAMP - R.H. | 10. 0 LBS |
| 10 | RPL-300-12 L | CLAMP PLATE - L.H. | 24.5 LBS |
| 11 | RPL-300-13 L | ANGLE CLAMP - L.H. | 10.0 LBS |
| 12 | CS78314-5 | BOLT- 7/8 NC. X 3 1/4" LG. GR. 5 | 1.0 LBS. |
| | LW78 | LOCK WASHER - 7/8" | 0.3 LBS. |
| | N78 | NUT-7/8 | 0.2 LBS. |
| 13 | RPL-SB | SHEAR BOLT | 1.0 LBS. |
| 14 | RPL-300-41 B | BUSHING (1 1/4" OD. X 7/8" ID. X 1 " LG.) | 0.2 LBS. |
| 14a | RPL-300-39 | SHANK - PARABOLIC 1" X 27" LG. | 74.0 LBS |
| | RPL-300-40 | SHANK - STANDARD 1" X 27" LG. | 73.0 LBS |
| | RPL-300-37 | SHANK - PARABOLIC 1" X 30" LG. | 88.0 LBS |
| | RPL-300-38 | SHANK - STANDARD 1" X 30" LG. | 91.0 LBS |
| 14b | RPL-300-37 | SHIN GUARD - REPLACEABLE (1" X 27" LG.) | 8.0 LBS. |
| | RPL-302-39 | SHIN GUARD - REPLACEABLE (1" X 30" LG.) | 9.0 LBS. |
| 15 | RPL-PT | POINT - CHROME, 1" RIPPER SHANK | 5.3 LBS. |



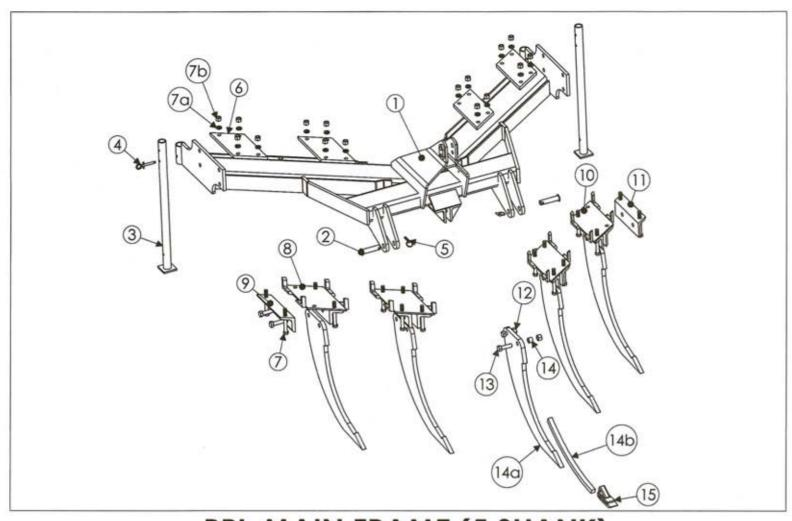
RPL-OPTIONAL ITEMS

| REF# | PART # | DESCRIPTION | WT/LB. |
|------|-----------|--|--------|
| 1 | RPL-3-UHC | UTILITY HITCH - CLEVIS (3 SHANK OPTIONAL ITEM) | N/A |
| | RPL-5-UHC | UTILITY HITCH - CLEVIS (5 SHANK OPTIONAL ITEM) | N/A |
| 2 | RPL-3-UHS | UTILITY HITCH - SINGLE (3 SHANK OPTIONAL ITEM) | N/A |
| | RPL-5-UHS | UTILITY HITCH - SINGLE (5 SHANK OPTIONAL ITEM) | N/A |
| 3 | RPL-3-TB | 2 1/4" SQ. TOOL BAR (3 SHANK OPTIONAL ITEM) | N/A |
| | RPL-5-TB | 2 1/4" SQ. TOOL BAR (5 SHANK OPTIONAL ITEM) | N/A |
| 4 | RPL-4-UHC | UTILITY HITCH CLAMP | N/A |



RPL-MAIN FRAME (3 SHANK)

| REF# | PART # | DESCRIPTION | WT/LB |
|------|--------------|--|-----------|
| 1 | RPL-300-01 | MAIN FRAME (3 SHANK) | 640.5 LBS |
| 2 | BLD-28 | LIFT PIN - CAT II | 1.5 LBS. |
| 3 | PRL-300-42 | LEG - PARKING STAND | 11.2 LBS |
| 4 | RPL-300-41 | PIN W/CLIP (PARKING STAND) | 0.3 LBS. |
| 5 | BLD-33 | KLICK PIN | 0.5 LBS. |
| 6 | RPL-300-10 | CLAMP PLATE - TOP | 22.6 LBS |
| 7 | CS34612-5 | BOLT- 3/4" NC. X 6 1/2" LG. GR. 5 | 1.0 LBS. |
| 7a | LW34 | LCOK WASHER - 3/4" | 0.3 LBS. |
| 7b | N34 | NUT- 3/4" | 0.2 LBS. |
| 8 | RPL-300-12 R | CLAMP PLATE - R.H. | 24.5 LBS |
| 9 | RPL-300-13 R | ANGLE CLAMP - R.H. | 10. 0 LBS |
| 10 | RPL-300-12 L | CLAMP PLATE - L.H. | 24.5 LBS |
| 11 | RPL-300-13 L | ANGLE CLAMP - L.H. | 10.0 LBS |
| 12 | CS78314-5 | BOLT- 7/8 NC. X 3 1/4" LG. GR. 5 | 1.0 LBS. |
| | LW78 | LOCK WASHER - 7/8" | 0.3 LBS. |
| | N78 | NUT-7/8 | 0.2 LBS. |
| 13 | RPL-SB | SHEAR BOLT | 1.0 LBS. |
| 14 | RPL-300-41 B | BUSHING (1 1/4" OD. X7/8" ID. X1 " LG.) | 0.2 LBS. |
| 14a | RPL-300-39 | SHANK - PARABOLIC 1" X 27" LG. | 74.0 LBS |
| | RPL-300-40 | SHANK - STANDARD 1" X 27" LG. | 73.0 LBS |
| | RPL-300-37 | SHANK - PARABOLIC 1" X 30" LG. | 88.0 LBS |
| | RPL-300-38 | SHANK - STANDARD 1" X 30" LG. | 91.0 LBS |
| 14b | RPL-300-37 | SHIN GUARD - REPLACEABLE (1" X 27" LG.) | 8.0 LBS. |
| | RPL-302-39 | SHIN GUARD - REPLACEABLE (1" X 30" LG.) | 9.0 LBS. |
| 15 | RPL-PT | POINT - CHROME, 1" RIPPER SHANK | 5.3 LBS. |
| | | | |



RPL-MAIN FRAME (5 SHANK)

| REF# | PART # | DESCRIPTION | WT/LB. |
|------|--------------|--|-----------|
| 1 | RPL-500-01 | MAIN FRAME (5 SHANK) | 794.5 LBS |
| 2 | BLD-28 | LIFT PIN - CAT II | 1.5 LBS. |
| 3 | RPL-300-42 | LEG - PARKING STAND | 11.2 LBS |
| 4 | RPL-300-41 | PIN W/CLIP (PARKING STAND) | 0.3 LBS. |
| 5 | BLD-33 | KLIČK PIN | 0.5 LBS. |
| 6 | RPL-300-10 | CLAMP PLATE -TOP | 22.6 LBS. |
| 7 | CS34612-5 | BOLT - 3/4" NC, X 6 1/2" LG, GR.5 | 1.0 LBS. |
| 7a | LW34 | LOCK WASHER - 3/4" | 0.3 LBS. |
| 7b | N34 | NUT - 3/4" | 0.2 LBS. |
| 8 | RPL-300-12 R | CLAMP PLATE - R.H. | 24.5 LBS |
| 9 | RPL-300-13 R | ANGLE PLATE - R.H. | 10.0 LBS |
| 10 | RPL-300-12 L | CLAMP PLATE - L.H. | 24.5 LBS. |
| 11 | RPL-300-13 L | ANGLE PLATE - L.H. | 10.0 LBS |
| 12 | CS78314-5 | BOLT - 7/8° NC, X 3 1/4° LG, GR, 5 | 1.0 LBS. |
| | LW78 | LOCK WASHER - 7/8" | 0.3 LBS. |
| | N78 | NUT - 7/8" | 0.2 LBS. |
| 13 | RPL-SB | SHEAR BOLT | 1.0 LBS. |
| 14 | RPL-300-41 B | BUSHING (1 1/4" OD. X 7/8" ID. X 1" LG.) | 0.2 LBS. |
| 14a | RPL-300-39 | SHANK - PARABOLIC 1" X 27" LG. | 74.0 LBS |
| | RPL-300-40 | SHANK - STANDARD 1" X 27" LG. | 73.0 LBS |
| | RPL-300-37 | SHANK - PARABOLIC 1" X 30" LG. | 88,0 LBS |
| | RPL-300-38 | SHANK - STANDARD 1" X 30" LG. | 91.0 LBS |
| 14b | RPL-300-37 | SHIN GUARD - REPLACEABLE (1" X 27" LG.) | 8.0 LBS. |
| | RPL-302-39 | SHIN GUARD - REPLACEABLE (1" X 30" LG.) | 9.0 LBS. |
| 15 | RPL-PT | POINT - CHROME, 1" RIPPER SHANK | 5.3 LBS |

DOMRIES ENTERPRISES, INC. 12281 Road 29 Madera, California 93637



Phone (559) 673-9143 FAX (559) 673-4110 www.domriesentinc.com

WARRANTY

Domries warrant's all products of it's manufacture to be free of defects in material and workmanship under normal usage and maintenance for the period of one year from the date of delivery to the original purchaser.

RETURN GOODS

Domries Shall have the option of requiring the prepaid return of any parts claimed defective, however, No parts shall be returned without Domries warranty form with goods authorized number. Goods shall be returned to such location as shall be designed by Domries.

Domries will, at it's option, either repair or replace, F.O.B. Domries factory. Such parts as appear to Domries upon inspection, to have been defective in materials and/or workmanship. Wearing parts that are determined to be defective are subject to an adjustment based upon useful life.

REPAIRS

Any field or repairs must have the authorized repair number from Domries before any work is done. Claim for warranty must be made with a Domries warranty form and repair number.

Domries will not accept any charged other then its direct Dealer shop labor costs and parts required to remedy such parts and/or workmanship at its Dealer place of business. The WARRANTY specifically excludes any charges for delivery, transportation, and/or shipping costs.

If the dealer is requested by the the customer to travel or haul the machine to his shop or repair shop for the purpose of performing a warranty obligation or free inspection, it would be for the customers convenience, and the cost of such a trip is to be paid by the Customer. Any arrangement whereby the Dealer agrees to absorb all or a part of the cost is to be made between the Dealer and the Customer. To be considered a courtesy to the Customer by their Dealer.

LIMITED WARRANTY

Outside purchased equipment and accessories (not of Domries manufacture) are warranted only to the extent of the original manufacture's warranty to Domries.

Items limited - Hydraulic cylinders and horse - Bearings - Disc Blades - Wheels - Tires - Tubes - Seals.

No warranty shall be paid by Domries before the part or parts and labor have been paid to Domries by the manufacturer. Domries shall then compensate the dealer or customer.

NO WARRANTY

- (1) New product that has been subject to operation in excess in recommended capacities, misused, negligence, lack of maintenance or accident or have been altered or repaired in any manner not authorized by Domries.
- (2) Sharp turns while machine is ground void warranty, with the exception of a drag disc.

Domries shall in no event be responsible for any delay or any other consequential or indirect damage in connection with fulfilling any obligation under this WARRANTY.

Domries reserves the right to make change at any time in designs, materials and/or specifications of it's product without becoming liable or obligated in any way to make similar changes in previously manufactured products.

This WARRANTY IS IN LIEU OF ALL OTHER WARRANTIES COVERING DOMRIES PRODUCTS and no other Warranties expressed or implied are made or authorized by Domries Enterprises, Inc.

This WARRANTY BECAME EFFECTIVE with shipments made on or after August 1st 1998