SERIES OFX STUBBLE DISC

PARTS & OPERATOR MANUAL OFX
SERIES
CUTTING WIDTHS
11'6"
TO
20'2"

Domries Enterprises,Inc.
12281 Road 29
Madera,California 93638
Phone (559) 673-9143 Fax (559) 673-4110

Visit our Web-Site at

DOMRIES ENTERPRISES, INC 12281 Road 29

Madera, California 93638
Phone: (559) 673-9143 • Fax (559) 673-4110
Visit our NEW Web-site at www.domriesentinc.com

IMPORTANT! PLEASE READ!

TO OUR CUSTOMER - USER'S RESPONSIBILITY - WARRANTY

TO OUR CUSTOMER

The following pages and illustrations are printed to help supply you with the knowledge to better operate and service your new **DOMRIES** equipment.

We are proud to have you as a customer and feel you will be proud to be a DOMRIES owner.

Any piece of equipment needs, and must have a certain amount of service and maintenance to keep it in top running condition. We have attempted to cover all the adjustments required to fit most conditions; however, there may be times special care must be taken to fit a condition.

Study this operator's manual carefully and become acquainted with all the adjustments and operating procedures before attempting to operate your new equipment. Remember, it is a machine and has been designed and tested to do an efficient job in most operating conditions and will perform in relation to the service it receives.

If special attention is required for some conditions, ask your **DOMRIES** dealer; his Parts and Service Organization will be glad to help and answer any question on operation and service of your new machine.

ATTENTION! BECOME ALERT!

YOUR SAFETY IS INVOLVED

This symbol is used to call your attention to safety precautions that should be followed by the operator to avoid accidents. When you see this symbol – Heed Its Warning.

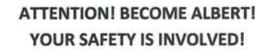
USER'S RESPONSIBILITY

It is the responsibility of the user to read the Operator's Manual and understand the safe and correct operating procedures as pertains to the operation of the product, and to lubricate and maintain the product according to the maintenance schedule in the Operator's Manual.

The user is responsible for inspecting his machine and for having parts repaired or replaced when continued use of the product would cause damage or excessive wear to other parts. It is the user's responsibility to deliver his machine to a DOMRIES dealer, for service or replacement of defective parts which are covered by the standard warranty. When requesting warranty service, you present your copy of delivery record.

MODEL#			
SERIAL#	=		

Safety Precautions



This symbol is used to call your attention to safety precautions. That should be followed by the operator to avoid accidents. When you see this – Heed Its Warning.

Many hours of lost time and much suffering is caused by the failure to practice simple safety rules.

- READ this manual carefully to acquaint your self with the Disk Harrow. Opening unfamiliar
 equipment can cause accidents.
- LOWER IMPLEMENT if possible, when adjusting maintenance work; otherwise BLOCKS IT SECURELY at a workable height.
- When Implement and tractor are parked always lower disk to the ground and place a FLAG OR OTHER WAARMING DEVICE on each corner as someone could run or bump into the implement.
- 4. Implement should be DETACHED ONLY in an area where Children DO NOT PLAY.
- 5. DO NOT wear loose fitting clothing that could catch on various parts.
- 6. Machinery should be OPERATED ONLY by those who are RESPONSIBLE AND DEEGATED to do so.
- ONLY ONE PERSON the operator should be permitted on the tractor when implement is in operation, he should be thoroughly familiar with tractor and implement.
- 8. MAKE CERTAIN that everyone is in clear before starting tractor and implement combination.
- 9. BEFORE WORKING under the any hydraulically controlled unit IS SURE it is SECURELY BLOCKED.
- 10. The RATE OF SPEED on hillsides or curves should be regulated so there is no danger of tipping.
- 11. DO Not drive too close to the edge of a ditch or creek.
- 12. REDUCE SPEED when transporting unit to avoid bouncing and momentary loss of steer ability.
- 13. MAKE CERTAIN tractor is equipped with sufficient front end weight to counter-balance the plow weight and maintain stability of front of tractor.
- 14. DO NOT attempt to operate tractor and implement unless you are in the diver seat.
- ALWAYS place transmission in PARK or NEUTRAL, LOCK BRAKES, STOP ENGINE AND REMOVE START KEY before dismounting from the tractor.
- NEVER stand between tractor and disc when hitching.
- 17. PROVIDE a first aid kit. Treat all scratches, cuts, etc. with proper antiseptic immediately.
- 18. If DECALS become damaged or come off, they should be replaced immediately.
- REMEMBER that safe operation is no accident.

ON HIGHWAY OPERATION

- 1. Use the SLOW MOVING vehicle emblem in daytime and approved warning lights at night, or during other periods of poor visibility, to prevent highway accidents.
- 2. COMPLY with Local highway regulation concerning moving machinery on highways.
- 3. MAINTAIN complete Control of machines at all times when traveling on the highway.
- Due to the width of the implement, US EXTRA CAUTION on highways, far lanes and when approaching gates.

Domries Enterprises, Inc.

12281 Road 29 Madera, CA 93637



Phone (559) 673-9143 Fax (559) 673-4110

www.domreisentinc.com

WARRANTY

Domries warrant's all products of it's manufacture to be free of defects in material and workmanship under normal usage and maintenance for the period of one year from the date of delivery to the original purchaser.

RETURN GOODS

Domries shall have the option of requiring the prepaid return of any parts claimed defective, however, No parts shall be returned without Domries warranty form with good authorized number. Goods shall be returned to such location as shall be designed by Domries.

Domries will at it's option, either repair or replace, F.O.B. Domries factory. Such parts as appear to to Domries upon inspection, to have been defective in materials and/or workmanship. Wearing parts that are determined to be defective are subject to an adjustment based upon useful life.

REPAIRS

Any field or repairs must have the authorized repair number from Domries before any work is done. Claim for warranty must be made with a Domries warranty form and repair number.

Domries will not accept any charged other than its direct Dealer shop labor costs and part required to remedy such parts and/or workmanship at its Dealer place of business. The WARRANTY specifically excludes any charges for delivery, transportation, and/or shipping cost.

If the dealer is requested by the customer to travel or haul the machine to his shop or repair shop for the purpose of preforming a warranty obligation or free inspection, it would be for the customers convenience, and the cost of such a trip is to be paid by the customer. Any arrangement whereby the Dealer agrees to absorb all or a part of the cost is to be made between the Dealer and the Customer. To be considered a courtesy to the Customer by their Dealer.

LIMITED WARRANTY

Outside purchase equipment and accessories (not of Domries manufacture) are warranted only to the extent of the original manufacture's warranty to Domries.

Item limited - Hydraulic cylinders and hose - Bearings - Disc Blades - Wheels - Tires - Tubes - Seals.

No Warranty shall be paid by Domries before the part or parts and labor have been paid to Domries by the manufacturer. Domries shall then compensate the dealer or customer.

NO WARRANTY

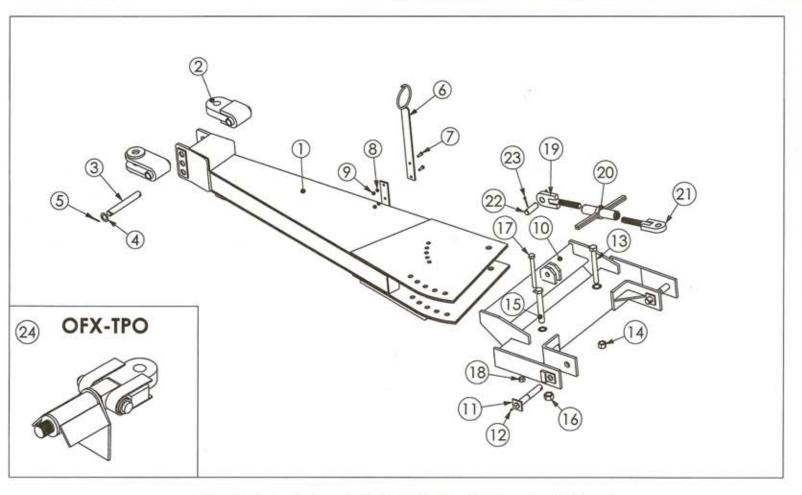
- (1) New product that has been subjected to operation in excess in recommended capacities, misused, negligence, lack of maintenance or accident or have been altered or repaired in any manner not authorized by Domries.
- (2) Sharp turns while machine is ground void warranty, with the exception of a drag disc.

Domries shall in no event be responsible for any delay or any other consequential or indirect damage in connection with fulfilling any obligation under this WARRANTY.

Domries reserves the right to make change at any time in designs, materials and/or specifications of it's product without becoming liable or obligated in any way to make similar changes in previously manufactured products.

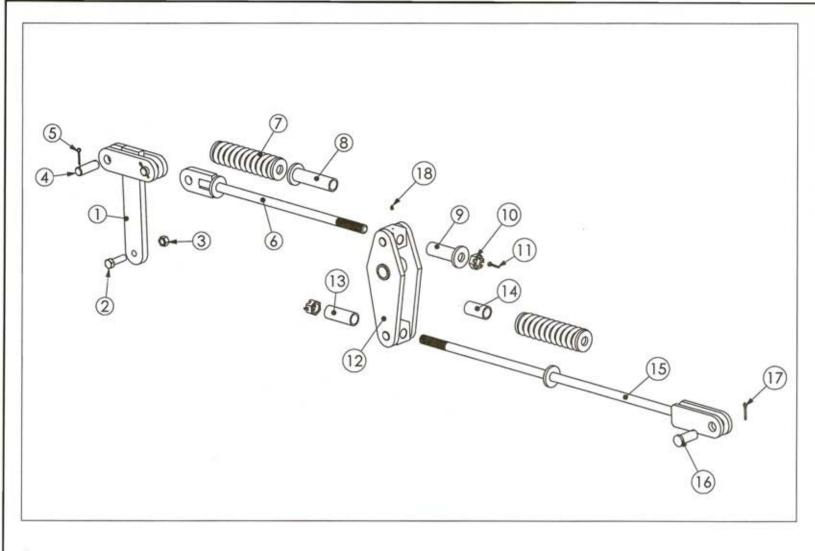
This WARRANTY IS IN LIEU OF ALL OTHER WARRANTIES COVERING DOMRIES PRODUCTS and no other Warranties expressed or implied are made or authorized by Domries Enterprises, Inc.

This WARRANTY BECAME EFFECTIVE with shipments made on or after August 1st 1998



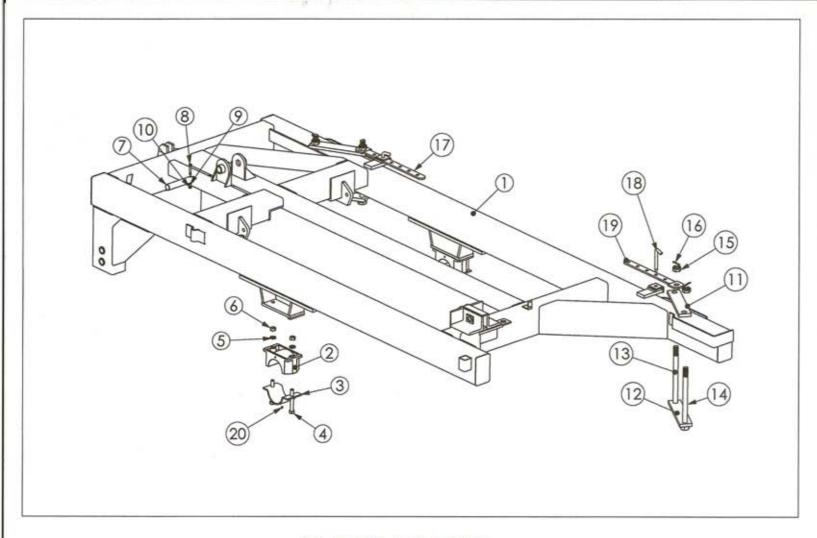
HITCH, DRAW BAR ASSEMBLY

REF#	PART #	DESCRIPTION	WT/LB
1	FX-502	HITCH DRAW BAR	725.0 LBS
2	FX-503	TONGUE - SINGLE	61.5 LBS
	FX503C	TONGUE - CLEVIS	60.0 LBS
3	FX-596	PIN - TONGUE	7.4 LBS.
4	FW158	FLAT - WASHER - 1 5/8" nom.	0.4 LBS.
5	CP126	COTTER PIN - 1/2" X 6" LG.	0.7 LBS.
6	FX-582	HOSE GUIDE	10.0 LBS
7	CS12114-5	BOLT - 1/2" NC. X 1 1/4" LG. GR-5	0.1 LBS.
8	LW12	LOCK WASHER - 1/2" nom.	0.1 LBS.
9	N12	NUT - 1/2" NC.	0.1 LBS.
10	FX-501	CROSS MEMBER HITCH	395.0 LBS
11	FX-543	PIN - HITCH	9.5 LBS.
12	7000	GREASE ZERK	0.1 LBS.
13	CS11210-5	BOLT - 1 1/2" NC. X 10" LG. GR-5	4.5 LBS.
14	N112	NUT- 1 1/2" NC.	0.9 LBS.
15	CS11411-8	BOLT - 1 1/4' NC. X 11" LG. GR-8	6.5 LBS.
16	N114	NUT - 1 1/4" NC.	0.6 LBS.
17	CS110-8	BOLT - 1" NC. X 10" LG. GR-8	2.5 LBS.
18	N1	NUT - 1" NC.	0.1 LBS.
19	FX-504	TURNBUCKLE BOLT - R.H. THRD.	12.3 LBS
20	FX-505	BODY - TURNBUCKLE	14.2 LBS
21	FX-506	TURNBUCKLE BOLT - L.H. THRD.	12.3 LBS
22	FX-595	PIN - ROCKER	2.5 LBS.
23	CP156212	COTTER PIN - 5/16" X 2 1/2" LG.	0.1 LBS.
24	OFX-TPO	TONGUE PIVOT (OPTIONAL)	52.0 LBS



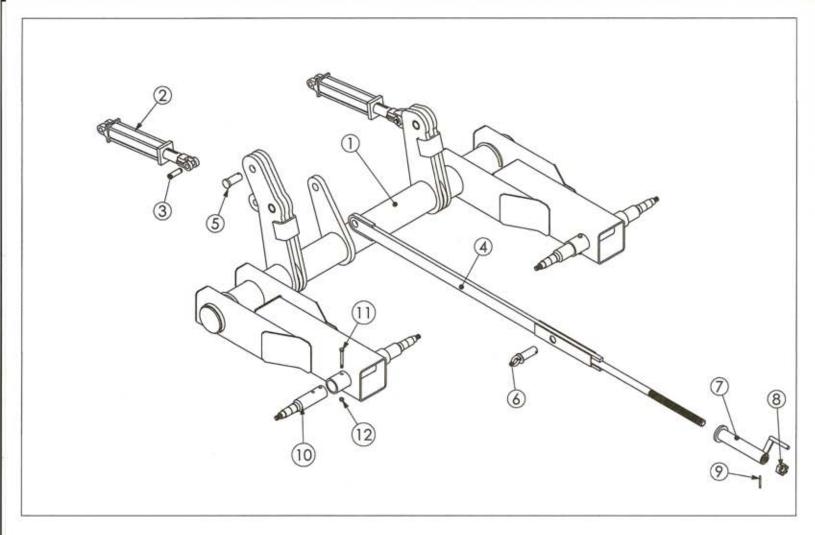
LEVELING ASSEMBLY

REF#	PART #	DESCRIPTION	WT/LB.
1	FX-507	LEVER HAMMER	55.0 LBS.
2	CS1312-5	BOLT - 1" NC. X 3 1/2" LG. GR-5	N/A
3	LN1	LOCK NUT - 1"	N/A
4	FX-595	PIN - ROCKER	2.5 LBS.
5	CP516212	COTTER PIN - 5/16" X 2 1/2" LG.	0.1 LBS.
6	FX-508	LEVELING ROD - FRONT	27.5 LBS
7	FX-509	SPRING	14.2 LBS
8	FX-510-L	FLANGE TUBE - LONG	6.7 LBS.
9	FX-510-S	FLANGE TUBE - SHORT	3.7 LBS.
10	SN112	SLOTTED NUT - 1 1/2"	N/A
11	CP14212	COTTER PIN - 1/4" X 2 1/2" LG.	0.1 LBS.
12	FX-513	LEVER WELDMENT - SWIVEL	87.7 LBS
13	FX-515-L	SPACER TUBE - LONG	3.3 LBS.
14	FX-515-S	SPACER TUBE - SHORT	3" LBS.
15	FX-516	LEVELING ROD - REAR	52.1 LBS
16	FX-602	PIN - LEVELING ROD -REAR	2.5 LBS.
17	CP516212	COTTER PIN - 5/16" X 2 1/2" LG.	0.1 LBS.
18	1641	GREASE ZERK	N/A



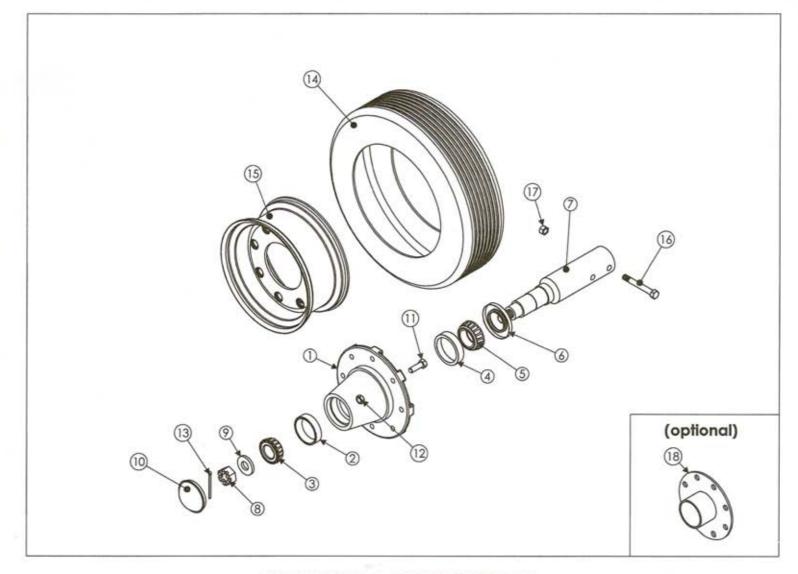
MAIN FRAME

REF#	PART #	DESCRIPTION	WT/LB.
1	FX-514	MAIN FRAME	3,561.0 LBS
2	FX-548	BOLCK - AXLE MTG.	58.9 LBS.
3	FX-549	CAP - AXLE	13.5 LBS.
4	CS18-5	BOLT - 1" NC. X 8" LG. GR. 5	2.5 LBS.
5	LW1	LOCK WASHER - 1"	0.03 LBS.
6	N1	NUT - 1"	0.08 LBS
7	FX-591	PIN - ROCKER	9.4 LBS.
8	CS12314-5	BOLT - 1/2" NC, X 3 1/4" LG, GR, 5	0.3 LBS.
9	LW12	LOCK WASHER - 1/2"	0.1 LBS.
10	N12	NUT - 1/2"	0.1 LBS.
11	FX-544	TOP STRAP TO GANG	20.7 LBS.
12	FX-544B	BOTTOM STRAP TO GANG	21.1 LBS.
13	FX-550	BOLT - GANG, LONG (22" OA.)	11.3 LBS.
14	FX-551	BOLT - GANG, SHORT (21 1/2" OA.)	10.3 LBS.
15	SN112	SLOTTED NUT - 1 1/2" NC., HEX	0.8 LBS.
16	CP14212	COTTER PIN - 1/4" X 2 1/2" LG.	0.01 LBS.
17	FX-545	SET BAR - FRONT	N/A
18	FX-547	J - PIN	1.7 LBS.
19	FX-546	SET BAR - REAR	N/A
20	ON-1613B	GREASE ZERK	N/A



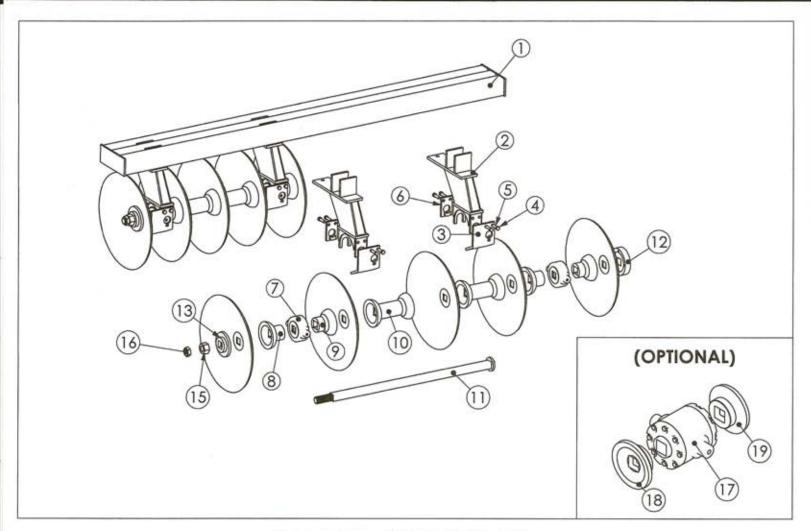
OFX - AXLE

REF#	PART #	DESCRIPTION	WT/LB.
1	FX-517	AXLE (OFX)	752.0 LBS.
2	ON-53	HYD. CLY, 4" BORE X 16" STR.	57.0 LBS.
3	ON-55	PIN - W/RETAINER - HYD. CLY.	0.9 LBS.
4	FX-540	ROD - DEPTH CONTROL	93.5 LBS.
5	FX-602	PIN - LEVELING ROD	2.5 LBS.
6	FX-593	PIN - TRANSPORT, OFX	3.0 LBS.
7	FX-541	CRANK - DEPTH CONTROL	7.5 LBS.
8	SN112	SLOTTED NUT - 1 1/2"	0.8 LBS.
9	CP14212	COTTER PIN - 1/4" X 2 1/2" LG.	N/A
10	FX-518	SPINDLE - SLIP IN (OFX)	16.4 LBS.
11	CS12412-5	BOLT - 1/2' NC. X 4 1/2" LG. GR - 5	0.4 LBS.
12	LN12	LOCK NUT - 1/2" NC.	0.1 LBS.



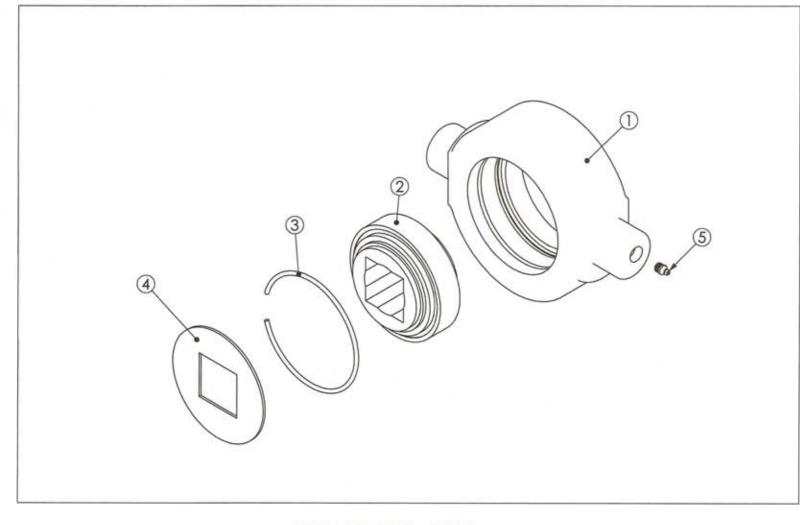
SPINDLE ASSEMBLY

REF#	PART #	DESCRIPTION	WT/LB.
1	RPO-163	HUB W/ CUPS	10.0 LBS.
2	RPO-147	BEARING CUP - OUTER	0.1 LBS.
3	RPO-148	BEARING CONE - OUTER	0.3 LBS.
4	RPO-145	BEARING CUP - INNER	0.2 LBS.
5	RPO-146	BEARING CONE - INNER	0.4 LBS.
6	RPO-144	OUTER SEAL	0.1 LBS.
7	FX-518	SLIP IN SPINDLE	9.0 LBS.
8	SN78F	SLOTTED NUT	0.1 LBS.
9	RPO-159	SPINDLE WASHER	0.01 LBS
10	RPO-151	DUST CAP	0.2 LBS.
11	RPO-168	LUG BOLT - (1/2" NG X 1" LG.)	0.1 LBS.
12	N916-F	NUT 9/16"	N/A
13	CP3162	COTTER PIN 3/16" X 2" LG.	N/A
14	FX-534	TIRE - 7.60-15, RIB 6 PLY.	24.0 LBS.
15	FX-533	WHEEL 15 X 6, 8 (1/2)	23.0 LBS.
16	CS12412-5	BOLT - 1/2" NC. X 4 1/2" GR.	N/A
17	LN-12	LOCK NUT - 1/2"	N/A
18	RPT-532	DUST PROTECTOR - PR, WHEEL HUBS W/LUG NUTS	15.7 LBS.



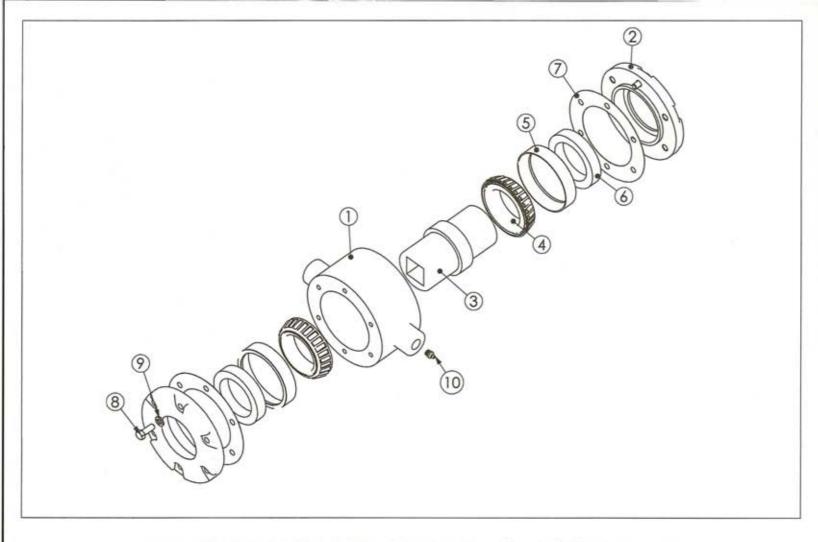
GANG ASSEMBLY

REF#	PART #	DESCRIPTION	WT/LB.
1	OFX GANG FRAME	STATE WHICH MODEL OF DISC	N/A
2	FX-568	MTG. BRKT FRONT RISER	105.0 LBS
	FX-569	MTG. BRKT REAR RISER	105.0 LBS
3	FX-575-F	BRG. STRAP W/GUARD - FRONT GANG	N/A
	FX-575-R	BRG. STRAP W/GUARD - REAR GANG	N/A
4	CS34234-5	BOLT - 3/4" NC. X 2 3/4" LG. GR-5	N/A
5	LW34	LOCK WASHER - 3/4" NOM.	N/A
6	FX-575	BRG. STRAP - SHORT	N/A
7	FX-572A-KIT	BEARING ASSY 2 1/4" SQ.	N/A
8	FX-577	HALF SPOOL - CCV, 2 1/4" SQ.	N/A
9	FX-578	HALF SPOOL - CVX, 2 1/4" SQ.	N/A
10	FX-579	SPACER SPOOL - 2 1/4" SQ.	N/A
11	GANG ROD - 2 1/4"	STAT EWHICH MODEL OF DISC	N/A
12	FX-451	EXT. WASHER - CCV, 2 1/4" SQ.	N/A
13	FX-565	END WASHER - CVX, 2 1/4" SQ.	N/A
14	FX-581	END WASHER - CCV, 2 1/4" SQ.	N/A
15	N214	NUT - 2 1/4"	N/A
16	JN214	JAM NUT - 2 1/4"	N/A
17	OFX-572-KIT	TRUNNION MTD. TAPERED ROLLER BRG. (OPTIONAL)	N/A
18	FX-612	HALF SPOOL - CCV, 2 1/4" SQ.	N/A
19	FX-613	HALF SPOOL - CVX, 2 1/4" SQ.	N/A



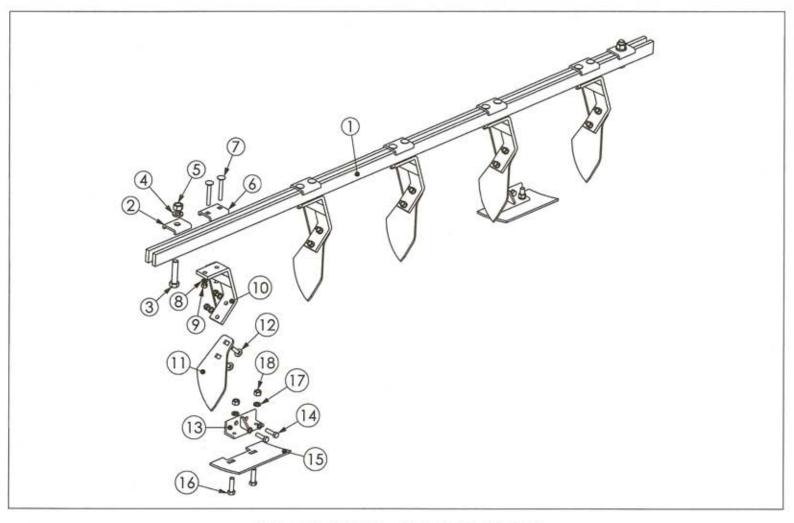
FX-572A-KIT

REF#	PART #	DESCRIPTION	WT/LB.
1	RPO-82	BRG. HOUSING - 2 1/4" SQ.	N/A
2	RPO-111D	BEARING - GNG, 2 1/4" SQ. (DOMESTIC)	N/A
	RPO-111I	BEARING - GNG, 2 1/4" SQ. (IMPORT)	N/A
3	RPO-110	RETAINING RING	N/A
4	RPT-541	BRG. SHIELD	N/A
5	7000	GREASE ZERK	N/A



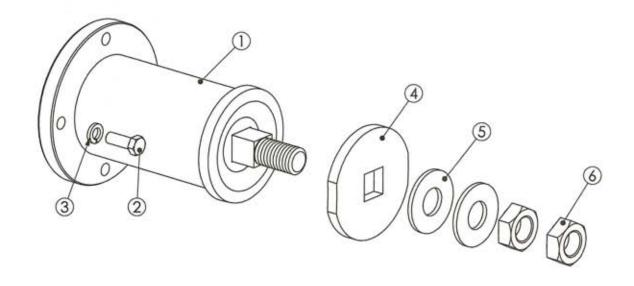
TAPERED ROLLER BEARING ASSEMBLY

REF#	PART #	DESCRIPTION	WT/LB
1	FX-TR-BRG-02	BEARING HOUSING TAPER ROLLER	N/A
2	FX-TR-BRG-03	END CAP	8.4 LBS.
3	FX-TR-BRG-01	INSERT - 2 1/4" SQ. 9" LG.	12.5 LBS
4	FX-645	BRG. CONE	3.5 LBS.
5	FX-644	BRG. CUP	2.3 LBS.
6	FX-646	SEAL	0.8 LBS.
7	FX-TR-BRG-07	GASKIT	0.1 LBS.
8	CS12134-5	BOLT - 1/2" NC. X 1 3/4" LG. GR-5	N/A
9	LW12	LOCK WASHER - 1/2"	N/A
10	7000	GREASE ZERK	0.1 LBS.



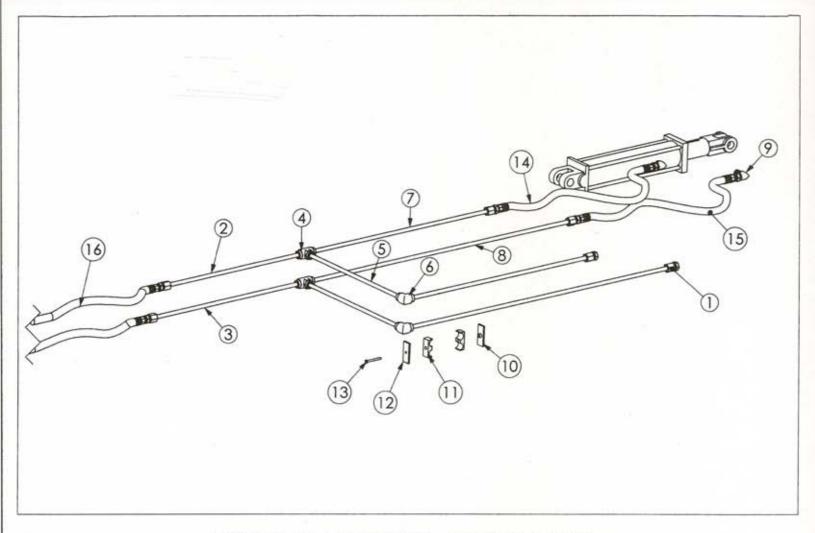
CLEANER ASSEMBLY

REF#	PART #	DESCRIPTION	WT/LB
1	OFX	CLEANER BAR (INDICATE MODEL OF DISC)	N/A
2	FX-307	CAP - CLEANER BAR	N/A
3	CS1412-5	BOLT - 1" NC. X 4 1/2" LG. GR-5	N/A
4	LW1	LOCK WASHER - 1"	N/A
5	N1	NUT - 1"	N/A
6	FX-305	CAP - CLEANER ARM	N/A
7	CB58412	CARRIAGE BOLT - 5/8" NC. X 4 1/2" LG. GR-5	N/A
8	LW58	LOCK WASHER - 5/8"	N/A
9	N58	NUT - 5/8"	N/A
10	FX-300-F	CLEANER ARM - FRONT	N/A
	FX-300-R	CLEANER ARM - REAR	N/A
11	RPO-130	BLADE - SCRAPER	N/A
12	CB582-5	CARRIAGE BOLT - 5/8" NC. X 2" LG.	N/A
13	FXSL-229	HOLDER, THRASH PLATE	N/A
14	CS58214	BOLT - 5/8" NC. X 2 1/4" LG.	N/A
15	FX-592	THRASH PLATE, 14" SPACING	N/A
16	CS34234-5	BOLT - 3/4" NC. X 2 3/4" LG. GR-5	N/A
17	LW34	LOCK WASHER - 3/4"	N/A
18	N34	NUT - 3/4"	N/A



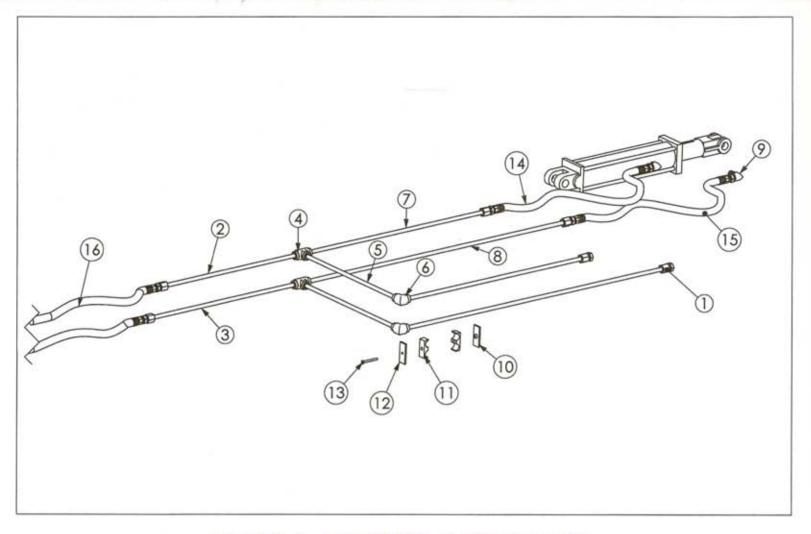
EXT. SPOOL KIT

REF#	PART #	DESCRIPTION	WT/LB.
1	RPO-447	EXTENSION SPOOL	N/A
2	CS58134-5	BOLT - 5/8" NC. X 1 3/4" LG.	N/A
3	LW58	LOCK WASHER - 5/8"	N/A
4	RPO-445	FLANGE - EXT. SPOOL	N/A
5	FW112	FLAT WASHER - 1 1/2"	N/A
6	JN112	JAM NUT - 1 1/2"	N/A



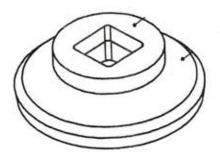
PIPES & FITTING ASSEMBLY

REF#	PART #	DESCRIPTION	WT/LB.
1	FP-FPX-8-8	FEMALE PIPE - FEMALE PIPE SWIVEL	N/A
2	FX-590	HYD. PIPE LINE (21" LG.)	N/A
3	FX-589	HYD. PIPE LINE (23" LG.)	N/A
4	FPT-8	TEE - FITTING	N/A
5	FX-585	HYD. PIPE LINE (18 1/2" LG.)	N/A
6	FP-FP90-8-8	ELBOW - FITTING	N/A
7	FX-583	HYD. PIPE LINE (28 1/8" LG.)	N/A
8	FX-584	HYD. PIPE LINE (41 1/2" LG.)	N/A
9	MP-FPX-90-8-8	FITTING - 90 DEGREES ON CYLINDER	N/A
10	WPT-3	WELD CLAMP - CLAMP	N/A
11	H3222/222	CLAMP - HYD. PIPE	N/A
12	CPT-3	COVER PLATE - CLAMP	N/A
13	BCPT-3	BOLT - CLAMP	N/A
14	FX-606	HYD . HOSE TO CYLINDER (COMES W/ FITTINGS) 20" LG.	N/A
15	JJ-94	HYD. HOSE TO CYLINDER (COMES W/FITTINGS)24" LG.	N/A
16	FX-607	HYD. HOSE TO TRACTOR (COMES W/FITTINGS) 13' 4" LG.	N/A



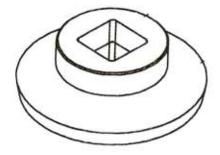
PIPES & FITTING ASSEMBLY

REF#	PART #	DESCRIPTION	WT/LB.
1	FP-FPX-8-8	FEMALE PIPE - FEMALE PIPE SWIVEL	N/A
2	FX-590	HYD. PIPE LINE (21" LG.)	N/A
3	FX-589	HYD. PIPE LINE (23" LG.)	N/A
4	FPT-8	TEE - FITTING	N/A
5	FX-585	HYD. PIPE LINE (18 1/2" LG.)	N/A
6	FP-FP90-8-8	ELBOW - FITTING	N/A
7	FX-583	HYD. PIPE LINE (28 1/8" LG.)	N/A
8	FX-584	HYD. PIPE LINE (41 1/2" LG.)	N/A
9	MP-FPX-90-8-8	FITTING - 90 DEGREES ON CYLINDER	N/A
10	WPT-3	WELD CLAMP - CLAMP	N/A
11	H3222/222	CLAMP - HYD. PIPE	N/A
12	CPT-3	COVER PLATE - CLAMP	N/A
13	BCPT-3	BOLT - CLAMP	N/A
14	FX-606	HYD . HOSE TO CYLINDER (COMES W/ FITTINGS) 20" LG.	N/A
15	JJ-94	HYD. HOSE TO CYLINDER (COMES W/FITTINGS)24" LG.	N/A
16	FX-607	HYD. HOSE TO TRACTOR (COMES W/FITTINGS) 13' 4" LG.	N/A



HALF SPOOL 2-1/4" CONCAVE

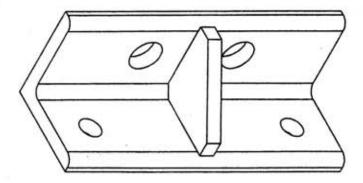
FX-613



Hlf. Spool-CVX,2 1/4sq.

HOLDER (TRASH PLATE)

FXSL-229



TRASH PLATE

