# Demos Herros . K. Sales Theres . He The County there's

The state of the s lanual. STHORE IN THIS THEM BOMES THE PROPERTY OF THE PROP Polles Highles AND STREET OF THE STREET OF TH

THE THE THE THE THE THE

STATE OF THE PARTY OF THE PARTY

Polles Cherliss He Com

AMOSTHORS IN COMESTAY.

Some Hills W.

arts

Open The state of the s A CONTROL OF THE PARTY OF THE P Antic Harles of Some Stilling's the CHIONES NO Southern St. W. Doller NAMES THE Some Street St. W. Parties the Control of the Control o The state of the s Demos Tribules in Demos Tribules in the State of the Stat White Halles September 14 Domes thanks he Domes there's Tomes their Partitue Sept.

Shellen of the

Sales Helles He

South Harris Har

South Harris No.

Palle Hall Se Inc As

Domries Enterprises, Inc.
12281 RD 29
Madera, Ca 93
ONE (559) 673-91 Market Harde the state of the s The Charles of the Control of the Co Aprises, Inc.

A2281 RD 29

Madera, Ca 93638

E (559) 673-9143 Fax (559)673-4110

WEB SITE AT : www.do 

### IMPORTANT! PLEASE READ!

### TO OUR CUSTOMER - USER'S RESPONSIBILITY - WARRANTY

#### TO OUR CUSTOMER

The following pages and illustrations are printed to help supply you with the knowledge to better operate and service your new **DOMRIES** equipment.

We are proud to have you as a customer and feel you will be proud to be a DOMRIES owner.

Any piece of equipment needs, and must have a certain amount of service and maintenance to keep it in top running condition. We have attempted to cover all the adjustments required to fit most conditions; however, there may be times special care must be taken to fit a condition.

Study this operator's manual carefully and become acquainted with all the adjustments and operating procedures before attempting to operate your new equipment. Remember, it is a machine and has been designed and tested to do an efficient job in most operating conditions and will perform in relation to the service it receives.

If special attention is required for some conditions, ask your **DOMRIES** dealer; his Parts and Service Organization will be glad to help and answer any question on operation and service of your new machine.

### ATTENTION! BECOME ALERT!

#### YOUR SAFETY IS INVOLVED

This symbol is used to call your attention to safety precautions that should be followed by the operator to avoid accidents. When you see this symbol – Heed Its Warning.

#### USER'S RESPONSIBILITY

It is the responsibility of the user to read the Operator's Manual and understand the safe and correct operating procedures as pertains to the operation of the product, and to lubricate and maintain the product according to the maintenance schedule in the Operator's Manual.

The user is responsible for inspecting his machine and for having parts repaired or replaced when continued use of the product would cause damage or excessive wear to other parts. It is the user's responsibility to deliver his machine to a DOMRIES dealer, for service or replacement of defective parts which are covered by the standard warranty. When requesting warranty service, you present your copy of delivery record.

MODEL#		 
SERIAL#		

## **Safety Precautions**



# ATTENTION! BECOME ALBERT! YOUR SAFETY IS INVOLVED!

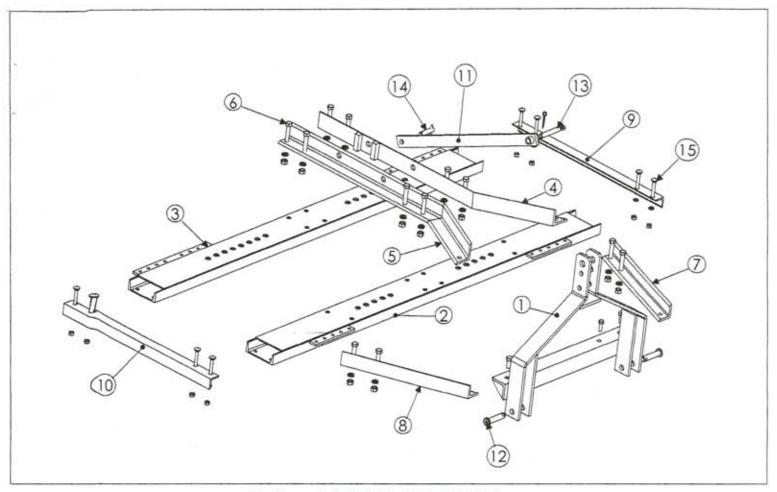
This symbol is used to call your attention to safety precautions. That should be followed by the operator to avoid accidents. When you see this – Heed Its Warning.

Many hours of lost time and much suffering is caused by the failure to practice simple safety rules.

- READ this manual carefully to acquaint your self with the Disk Harrow. Opening unfamiliar
  equipment can cause accidents.
- LOWER IMPLEMENT if possible, when adjusting maintenance work; otherwise BLOCKS IT SECURELY at a workable height.
- When Implement and tractor are parked always lower disk to the ground and place a FLAG OR OTHER WAARMING DEVICE on each corner as someone could run or bump into the implement.
- 4. Implement should be DETACHED ONLY in an area where Children DO NOT PLAY.
- 5. DO NOT wear loose fitting clothing that could catch on various parts.
- 6. Machinery should be OPERATED ONLY by those who are RESPONSIBLE AND DEEGATED to do so.
- ONLY ONE PERSON the operator should be permitted on the tractor when implement is in operation, he should be thoroughly familiar with tractor and implement.
- 8. MAKE CERTAIN that everyone is in clear before starting tractor and implement combination.
- 9. BEFORE WORKING under the any hydraulically controlled unit IS SURE it is SECURELY BLOCKED.
- The RATE OF SPEED on hillsides or curves should be regulated so there is no danger of tipping.
- 11. DO Not drive too close to the edge of a ditch or creek.
- 12. REDUCE SPEED when transporting unit to avoid bouncing and momentary loss of steer ability.
- 13. MAKE CERTAIN tractor is equipped with sufficient front end weight to counter-balance the plow weight and maintain stability of front of tractor.
- 14. DO NOT attempt to operate tractor and implement unless you are in the diver seat.
- ALWAYS place transmission in PARK or NEUTRAL, LOCK BRAKES, STOP ENGINE AND REMOVE START KEY before dismounting from the tractor.
- NEVER stand between tractor and disc when hitching.
- 17. PROVIDE a first aid kit. Treat all scratches, cuts, etc. with proper antiseptic immediately.
- 18. If DECALS become damaged or come off, they should be replaced immediately.
- 19. REMEMBER that safe operation is no accident.

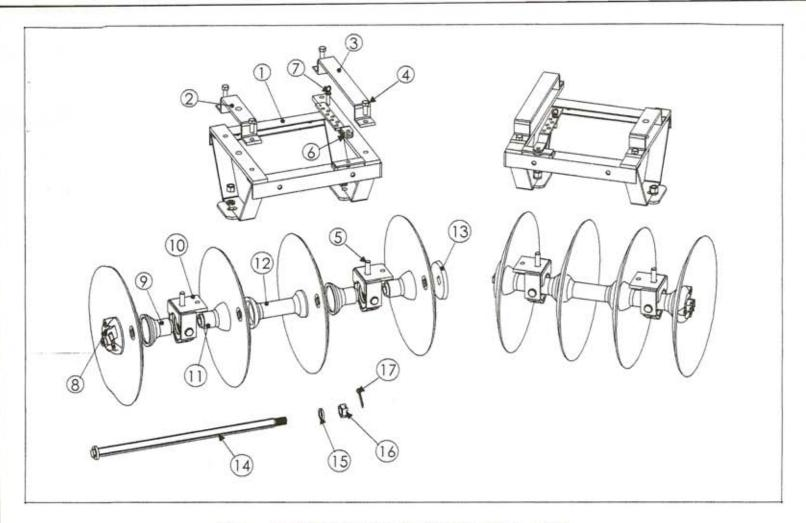
## ON HIGHWAY OPERATION

- Use the SLOW MOVING vehicle emblem in daytime and approved warning lights at night, or during other periods of poor visibility, to prevent highway accidents.
- 2. COMPLY with Local highway regulation concerning moving machinery on highways.
- 3. MAINTAIN complete Control of machines at all times when traveling on the highway.
- Due to the width of the implement, US EXTRA CAUTION on highways, far lanes and when approaching gates.



# JTL - MAIN FRAME

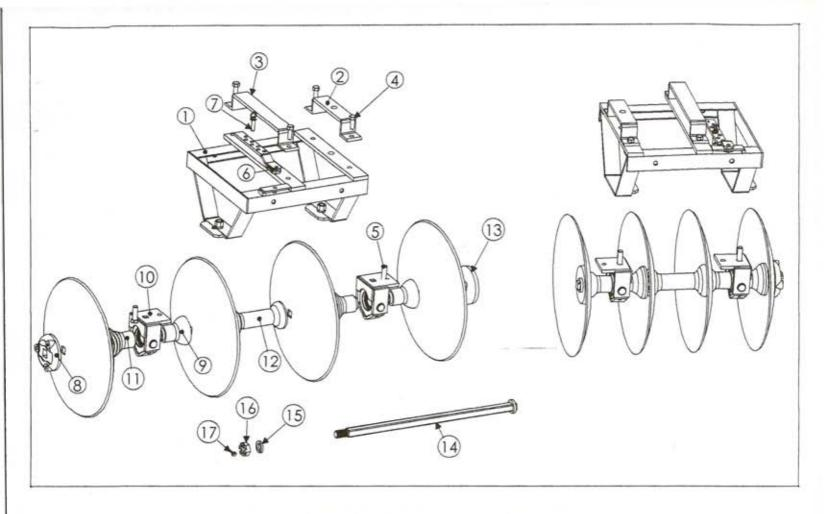
REF#	PART #	DESCRIPTION	WT/LB
1	JTL-18	A FRAME CATI	55.0 LBS
2	ЛL-10	CHANNEL FRONT	85.0 LBS
3	JTL-11	CHANNEL REAR	87.0 LBS
4	JTL-12	DRAW BAR - RIGHT-WITH SHANK BOX	31.0 LBS
5	JTL-13	DRAW BAR - LEFT	30.0 LBS
6	CS58312-5	BOLT - 5/8" NC. X3 1/2" LG. GR.5	0.4 LBS.
	LW58 N58	LOCK WASHER - 5/8" NUT - 5/8"	0.1 LBS. 0.1 LBS.
7	JTL-14	BRACE RT. HAND	12.0 LBS
8	JTL-15	BRACE LT. HAND	12.0 LBS
9	JTL-16	SIDE RAIL - RIGHT	9.0 LBS.
10	JTL-17	SIDE RAIL - LEFT	9.0 LBS.
11	JTL-20	BRACE - A FRAME TO MAIN FRAME	10.0 LBS
12	BLD-27	LIFT PIN CAT I	10.0 LBS
13	BLD-30	PIN - BRACE - TOP	0.3 LBS.
	HP6	COTTER PIN	N/A
14	BLD-31	PIN - BRACE - BOTTOM	0.2 LBS.
15	CB12112-5	CARRIGE BOLT -1/2" NC. X 1 1/2" LG. GR.5	0.2 LBS.
	LW12 N12	LOCK WAHER - 1/2" NUT - 1/2"	0.1 LBS.



# JTL- FRONT GANG FRAME

REF#	PART#	DESCRIPTION	WT/LB.
1	JTL-40	GANG FRAME 4 BLD. LEFT FRONT	53.0 LBS.
	JTL-41	GANG FRAME 4 BLD. RIGHT FRONT	53.0 LBS.
	JTL-44	GANG FRAME 5 BLD. LEFT FRONT	60.0 LBS.
	JTL-45	GANG FRAME 5 BLD. RIGHT FRONT	60.0 LBS
	JTL-48	GANG FRAME 6 BLD. LEFT FRONT	70.0 LBS
	JTL-49	GANG FRAME 6 BLD. RIGHT FRONT	70.0 LBS.
2	JLT-23	PIVOT YOKE	4.4 LBS.
3	LTD-62	FRONT HOLD DOWN YOKE (LEFT & RIGHT)	8.0 LBS.
4	CS58134-5	BOLT - 5/8" X 1 3/4" LG. GR. 5	0.3 LBS.
	LW58	LOCK WASHER -3/4"	0.1 LBS.
	N58	NUT-3/4"	0.1 LBS.
5	PB34214-5	PLOW BOLT - 3/4" X 2 1/4"LG. GR. 8	0.1 LBS.
	LW34	LOCK WASHER - 3/4"	0.1 LBS.
	N34	NUT-3/4"	0.1 LBS.

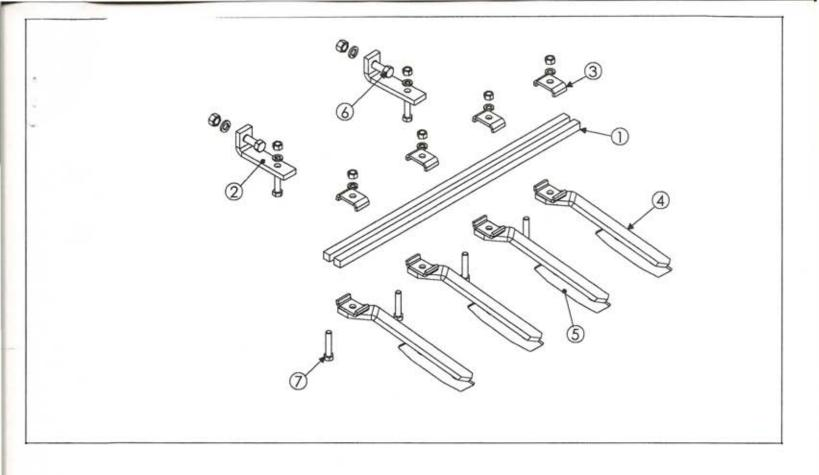
REF#	PART #	DESCRIPTION	WT/LB
6	BLD66L	SET BAR LEFT HAND	1.5 LBS.
	BLD66R	SET BAR RIGHT HAND	1.5 LBS.
7	BLD68	SETBAR PIN	0.2 LBS.
8	JDE-18	EXT WASHER CVX, 1 1/8" SQ.	7.2 LBS.
9	K84	HALF SPOOL - CVX, 1 1/8" SQ.	5.0 LBS.
10	K-80-A-KIT	BRG. ASSY 1 1/8" SQ.	13.5 LBS
11	K83	HALF SPOOL - CCV, 1 1/8" SQ.	6.0 LBS.
12	JTL80	FULL SPOOL - 1 1/8" SQ.	10.0 LBS
13	J57-S	END WASHER 1 1/8" SQ. (UNIVERSAL)	5.0 LBS.
14	GR-4	GANG ROD - 1 1/8" SQ. 4 BLD. 9" SPG.	12.5 LBS
	GR-5	GANG ROD - 1 1/8" SQ, 5 BLD, 9" SPG,	15.0 LBS
	GR-6	GANG ROD - 1 1/8" SQ. 6 BLD. 9" SPG.	17.5 LBS
15	SN118	SLOTTED NUT 1 1/8" NC. THRD	0.3 LBS.
16	LW118	LOCK WASHER - 1 1/8"	0.1 LBS.
17	CP142	COTTER PIN	0.1 LBS.



# JTL- REAR GANG FRAME

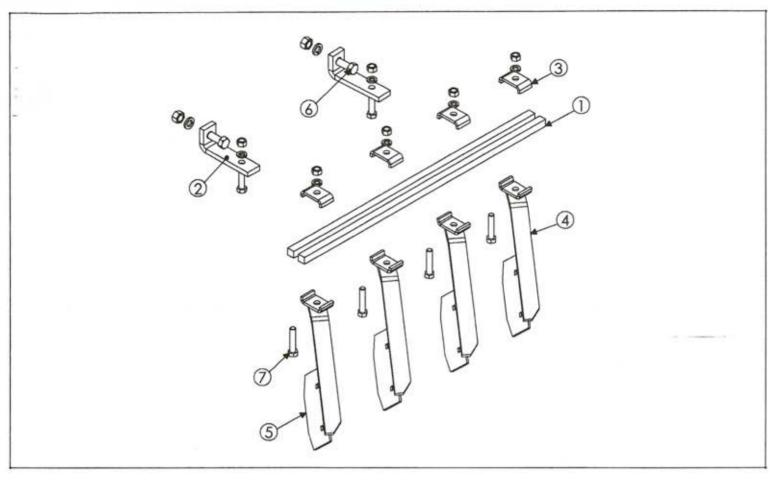
REF# PART #		DESCRIPTION	WT/LB.	
1 '	JTL-42	GANG FRAME 4 BLD. LEFT REAR	50.0 LBS.	
	JTL-43	GANG FRAME 4 BLD. RIGHT REAR	50.0 LBS.	
	JTL-46	GANG FRAME 5 BLD. LEFT REAR	59.0 LBS.	
	JTL-47	GANG FRAME 5 BLD, RIGHT REAR	59.0 LBS.	
	JTL-50	GANG FRAME 6 BLD. LEFT REAR	67.0 LBS.	
	JTL-51	GANG FRAME 6 BLD, RIGHT REAR	67.0 LBS.	
2	JLT-23	PIVOT YOKE	4.4 LBS.	
3	LTD-63	REAR HOLD DOWN YOKE (LEFT & RIGHT)	8.0 LBS.	
4	CS58134-5	BOLT - 5/8" X 1 3/4"LG. GR. 5	0.3 LBS.	
	LW58	LOCK WASHER -3/4"	0.1 LBS.	
	N58	NUT-3/4"	0.1 LBS.	
5	PB34214-5	PLOW BOLT - 3/4" X 2 1/4"LG. GR. 8	0.1 LBS.	
	LW34	LOCK WASHER - 3/4"	0.1 LBS.	
	N34	NUT-3/4"	0.1 LBS.	

REF#	PART #	DESCRIPTION	WT/LB
6	BLD66L	SET BAR LEFT HAND	1.5 LBS.
	BLD66R	SET BAR RIGHT HAND	1.5 LBS.
7	BLD68	SET BAR PIN	0.2 LBS.
8	JDE-19	EXT WASHER CVX, 1 1/8" SQ.	7.2 LBS.
9	K84	HALF SPOOL - CVX 1 1/8" SQ.	5.0 LBS.
10	K-80-A-KIT	BRG. ASSY 1 1/8" SQ.	13.5 LBS
11	K83	HALF SPOOL - CCV, 1 1/8" SQ.	6.0 LBS.
12	JTL80	FULL SPOOL - 1 1/8" SQ.	10.0 LBS
13	J57-S	END WASHER 1 1/8" SQ. (UNIVERSAL)	5.0 LBS.
14	GR-4	GANG ROD - 1 1/8" SQ. 4 BLD. 9" SPG.	12.5 LBS
	GR-5	GANG ROD - 1 1/8" SQ. 5 BLD. 9" SPG.	15.0 LBS
	GR-6	GANG ROD - 1 1/8" SQ. 6 BLD. 9" SPG.	17.5 LBS
15	SN118	SLOTTED NUT 1 1/8" NC. THRD	0.3 LBS.
16	LW118	LOCK WASHER - 1 1/8"	0.1 LBS.
17	CP142	COTTER PIN	0.1 LBS.



# JTL - CLEANER SET

REF#	PART #	DESCRIPTION	WT/LB.
1	JCP24	CLEANER BAR (4 BLADE)	
	JCP25	CLEANER BAR (5 BLADE)	
	JCP26	CLEANER BAR (6 BLADE)	
2	JCP-27	CLAENER BAR BRACKET	
3	JCP-28	CLIP	
4	JCP-29	CLEANER ARM -RIGHT FRONT, LEFT REAR	
5	JCP-31	CLEANER BLADE (WELD ON OR BOLT ON)	
6	CS58112-5	BOLT - 5/8" NC. X 1 1/2" LG. GR.5	
	LW112	LOCK WASHER - 5/8"	
	N58	NUT - 5/8"	
7	CS12212-5	BOLT - 1/2" NC. X 2 1/2" LG. GR. 5	
	LW12	LOCK WASHER - 1/2"	- F
	N12	NUT - 1/2"	



# JTL - CLEANER SET

REF#	PART #	DESCRIPTION	WT/LB.
1	JCP24	CLEANER BAR (4 BLADE)	
	JCP25	CLEANER BAR (5 BLADE)	
	JCP26	CLEANER BAR (6 BLADE)	
2	JCP-27	CLAENER BAR BRACKET	
3	JCP-28	CLIP	
4	JCP-30	CLEANER ARM - LEFT FRONT, RIGHT REAR	
5	JCP-31	CLEANER BLADE (WELD ON OR BOLT ON)	
6	CS58112-5	BOLT - 5/8" NC. X 1 1/2" LG. GR.5	
	LW112	LOCK WASHER - 5/8"	
	N58	NUT - 5/8"	
7	CS12212-5	BOLT - 1/2" NC. X 2 1/2" LG. GR. 5	
	LW12	LOCK WASHER - 1/2"	
	N12	NUT - 1/2"	




# 3 POINT


The Deluxe Disc

FOR INSTANT SETTING OF WIDTH PULL A PIN AND SLIDE GANG.






FOR INSTANT GANG ANGLE SETTING . PULL A PIN AND SET . NO SLIP OF BOLTS . POSI-TIVE PIN-IN HOLD SETTING . NO GUESSING OF ANGLE . COUNT THE HOLES AND SET




- INSTANT GANG SETTING
- INSTANT WIDTH SETTING
- PIN SETTING . NO BOLTS . NO SLIP
- RUGGED CONSTRUCTION
- TRIPLE SEALED BALL BEARINGS
- \* ADD-A-BLADE TO ANY GANG




BUILT FOR STRENGTH-SPEED & PERFORMANCE!



ADD A BLADE — QUICK 3 CAP SCREWS — 18" WIDER CUT




FENDERS
TO PROTECT VINES AND FRUIT



DISC CLEANERS

1 BOLT CONSTRUCTION • FAST SETTING



CENTER SHANK FOR CHISEL OR SWEEP



TRIPLE SEALED BALLBEARINGS • HEAVY 1/2 SPOOLS • SELF ALIGNING BEAR WITH REPLACEABLE WEAR PLATE

MODELS					
MODEL	CUTTING WIDTH CLOSED OPEN	NO. & SIZE BLADES	SPACING	WT.	
370 JTL	6'6" TO 8'6"	16-22"	9"	1110	
380 JTL	8 FT. TO 9'6"	20-22"	9"	1285	
381 JTL	8 FT. TO 9'6"	20-24"	9"	1325	
390 JTL	9'6" TO 11'0"	24-22"	9"	1480	
391 JTL	9'6" TO 11'0"	24-24"	9"	1510	

VISIT OUR WEB SITE @ http://www.domries.com

OUR NEW AREA CODE IS: 559



Domries Ent., Inc. 12281 Road 29 Madera, CA 93638 (559) 673-9143

## Domries Enterprises, Inc.

12281 Road 29 Madera, CA 93637



Phone (559) 673-9143 Fax (559) 673-4110 www.domreisentinc.com

# WARRANTY

Domries warrant's all products of it's manufacture to be free of defects in material and workmanship under normal usage and maintenance for the period of one year from the date of delivery to the original purchaser.

## RETURN GOODS

Domries shall have the option of requiring the prepaid return of any parts claimed defective, however, No parts shall be returned without Domries warranty form with good authorized number. Goods shall be returned to such location as shall be designed by Domries.

Domries will at it's option, either repair or replace, F.O.B. Domries factory. Such parts as appear to to Domries upon inspection, to have been defective in materials and/or workmanship. Wearing parts that are determined to be defective are subject to an adjustment based upon useful life.

#### REPAIRS

Any field or repairs must have the authorized repair number from Domries before any work is done. Claim for warranty must be made with a Domries warranty form and repair number.

Domries will not accept any charged other than its direct Dealer shop labor costs and part required to remedy such parts and/or workmanship at its Dealer place of business. The WARRANTY specifically excludes any charges for delivery, transportation, and/or shipping cost.

If the dealer is requested by the customer to travel or haul the machine to his shop or repair shop for the purpose of preforming a warranty obligation or free inspection, it would be for the customers convenience, and the cost of such a trip is to be paid by the customer. Any arrangement whereby the Dealer agrees to absorb all or a part of the cost is to be made between the Dealer and the Customer. To be considered a courtesy to the Customer by their Dealer.

## LIMITED WARRANTY

Outside purchase equipment and accessories (not of Domries manufacture) are warranted only to the extent of the original manufacture's warranty to Domries.

Item limited - Hydraulic cylinders and hose - Bearings - Disc Blades - Wheels - Tires - Tubes - Seals.

No Warranty shall be paid by Domries before the part or parts and labor have been paid to Domries by the manufacturer. Domries shall then compensate the dealer or customer.

#### NO WARRANTY

- (1) New product that has been subjected to operation in excess in recommended capacities, misused, negligence, lack of maintenance or accident or have been altered or repaired in any manner not authorized by Domries.
- (2) Sharp turns while machine is ground void warranty, with the exception of a drag disc.

Domries shall in no event be responsible for any delay or any other consequential or indirect damage in connection with fulfilling any obligation under this WARRANTY.

Domries reserves the right to make change at any time in designs, materials and/or specifications of it's product without becoming liable or obligated in any way to make similar changes in previously manufactured products.

This WARRANTY IS IN LIEU OF ALL OTHER WARRANTIES COVERING DOMRIES PRODUCTS and no other Warranties expressed or implied are made or authorized by Domries Enterprises, Inc.

This WARRANTY BECAME EFFECTIVE with shipments made on or after August 1st 1998